

Consolidated Semi-annual report as at 29 December 2023

Legal form: SICAV

Management company: LA FRANÇAISE ASSET MANAGEMENT

128 boulevard Raspail, 75006 Paris, France

Custodian: BNP PARIBAS SA

Statutory auditor: Deloitte & Associés



Semi-annual report as at 29 December

Legal form: SICAV

Management company: LA FRANCAISE ASSET MANAGEMENT

128 boulevard Raspail, 75006 Paris, France

Custodian: BNP PARIBAS SA

Statutory auditor: Deloitte & Associés

Contents

Statement of assets	3
Portfolio breakdown by Currency	
Portfolio breakdown by Economic Sector	
•	
Portfolio breakdown by Country	
Transactions affecting the securities portfolio breakdown	
Asset value, number of shares and dividends	10
Annex	11

Statement of assets

	Net asset value (EUR k)
Eligible financial securities detailed in Section 1 of I in Article L214-20/Section 1 of I in Article L214-24-55	
Capital securities issued by joint stock companies	105,129.16
Debt instruments, excluding commercial papers and certificates of deposit	
Bank assets	613.02
Other assets held by the UCI	
Deposits	
UCI units or shares	4,281.36
Temporary securities transactions	
Financial futures	-
Other financial instruments	-
Receivables	57.42
- Forward exchange transactions	
- Other	57.42
Total assets held by the UCI	110,080.97
Liabilities	
Financial instruments	
- Sales of financial instruments	-
- Temporary securities transactions	-
Financial futures	-
Payables	-235.79
- Forward exchange transactions	
- Other	-235.79
Financial accounts	-0.01
Net asset value	109,845.17

Portfolio breakdown by Currency

	% net assets	% Total assets
Eligible financial securities and money market instruments entered for trading on a regulated market within the meaning of Article L422-1		
Capital securities issued by joint stock companies		
EUR	94.66	94.46
Debt instruments, excluding commercial papers and certificates of deposit		
Eligible financial securities and money market instruments entered for trading on another regulated market, operating regularly, recognised and open to the public, whose registered office is situated in a Member State of the European Union or in another State that is party to the agreement on the European Economic Area		
Capital securities issued by joint stock companies		
Debt instruments, excluding commercial papers and certificates of deposit		
Eligible financial securities and money market instruments admitted for official trading on a stock exchange of a third country or on another recognised, regulated market of a third country that operates regularly and is open to the public, unless this stock exchange or market is included in a list drawn up by the French Financial Markets Authority or unless the choice of this stock exchange or market is legally specified or specified by the regulations or the articles of association of the undertaking for collective investment in transferable securities		
Capital securities issued by joint stock companies		
USD	1.05	1.05
Debt instruments, excluding commercial papers and certificates of deposit		
Newly issued financial securities listed in Section 4 of I of Article R214-11/Section 4 of I of Article R214-32-18		
Capital securities issued by joint stock companies		
Debt instruments, excluding commercial papers and certificates of deposit		
Other assets: the assets listed in II of Article R214-11 of the Monetary and Financial Code or listed in I and II of Article R214-32-19		
UCI units or shares		
- General professional investment funds		
- Specialised professional investment funds		
 Capital investment funds (FCPR (French venture capital funds), FCPI (French innovation funds), FIP (Proximity investment fund)) and FPCI (Fund for Promotion of Industrial Competitiveness) OPCI (real estate collective investment undertakings) and OPPCI (professional real estate collective investment undertakings) 		
- Other UCI units or shares		
EUR	3.90	3.89
Warrants, certificates of deposit, promissory notes and mortgage notes		
Total	99.60	99.39

Portfolio breakdown by Economic Sector

	% net assets	% Total assets
Eligible financial securities and money market instruments entered for trading on a regulated market within the meaning of Article L422-1		
Capital securities issued by joint stock companies		
- Insurance	6.09	6.08
- Banks and insurance	7.49	7.47
- Consumer goods	2.38	2.38
- Offices	1.97	1.96
- Construction and construction materials	7.83	7.81
- Distribution - Commerce	1.89	1.88
- Energy distribution	14.88	14.85
- Electrical - Electronics	13.47	13.45
- Packaging and paper industry	1.23	1.23
- Machines and vehicles	4.90	4.89
- Software, computers	2.01	2.01
- Chemical products	5.81	5.79
- Pharmaceutical products	11.30	11.28
- Advertising - Communications	2.28	2.27
- Miscellaneous services	0.96	0.95
- Telecommunications	2.30	2.29
- Textiles and clothing	4.23	4.22
- Transport and transport equipment	1.04	1.03
- Miscellaneous industrial securities	2.59	2.59
Debt instruments, excluding commercial papers and certificates of deposit		
Eligible financial securities and money market instruments entered for trading on another regulated market, operating regularly, recognised and open to the public, whose registered office is situated in a Member State of the European Union or in another State that is party to the agreement on the European Economic Area		
Capital securities issued by joint stock companies		
Debt instruments, excluding commercial papers and certificates of deposit		
Eligible financial securities and money market instruments admitted for official trading on a stock exchange of a third country or on another recognised, regulated market of a third country that operates regularly and is open to the public, unless this stock exchange or market is included in a list drawn up by the French Financial Markets Authority or unless the choice of this stock exchange or market is legally specified or specified by the regulations or the articles of association of the undertaking for collective investment in transferable securities		
Capital securities issued by joint stock companies		
- Software, computers	1.05	1.05
Debt instruments, excluding commercial papers and certificates of deposit		

Portfolio breakdown by Economic Sector

	% net assets	% Total assets
Capital securities issued by joint stock companies		
Debt instruments, excluding commercial papers and certificates of deposit		
Other assets: the assets listed in II of Article R214-11 of the Monetary and Financial Code or listed in I and II of Article R214-32-19		
UCI units or shares		
- General professional investment funds	-	-
- Specialised professional investment funds	-	-
 Capital investment funds (FCPR (French venture capital funds), FCPI (French innovation funds), FIP (Proximity investment fund)) and FPCI (Fund for Promotion of Industrial Competitiveness) 	-	-
 OPCI (real estate collective investment undertakings) and OPPCI (professional real estate collective investment undertakings) 	-	-
- Other UCI units or shares	3.90	3.89
Warrants, certificates of deposit, promissory notes and mortgage notes		
Total	99.60	99.39

Portfolio breakdown by Country

	% net assets	% Total assets
Eligible financial securities and money market instruments entered for trading on a regulated market within the meaning of Article L422-1		
Capital securities issued by joint stock companies		
- Germany	17.83	17.79
- Belgium	2.16	2.16
- Spain	6.35	6.34
- France	47.37	47.27
- Ireland	1.96	1.96
- Italy	4.86	4.85
- Netherlands	12.56	12.53
- Switzerland	1.56	1.56
Debt instruments, excluding commercial papers and certificates of deposit		
Eligible financial securities and money market instruments entered for trading on another regulated market, operating regularly, recognised and open to the public, whose registered office is situated in a Member State of the European Union or in another State that is party to the agreement on the European Economic Area		
Capital securities issued by joint stock companies		
Debt instruments, excluding commercial papers and certificates of deposit		
Eligible financial securities and money market instruments admitted for official trading on a stock exchange of a third country or on another recognised, regulated market of a third country that operates regularly and is open to the public, unless this stock exchange or market is included in a list drawn up by the French Financial Markets Authority or unless the choice of this stock exchange or market is legally specified or specified by the regulations or the articles of association of the undertaking for collective investment in transferable securities		
Capital securities issued by joint stock companies		
- United States of America	1.05	1.05
Debt instruments, excluding commercial papers and certificates of deposit		
Newly issued financial securities listed in Section 4 of I of Article R214-11/Section 4 of I of Article R214-32-18		
Capital securities issued by joint stock companies		
Debt instruments, excluding commercial papers and certificates of deposit		
Other assets: the assets listed in II of Article R214-11 of the Monetary and Financial Code or listed in I and II of Article R214-32-19		
UCI units or shares		
- General professional investment funds		
- Specialised professional investment funds		
 Capital investment funds (FCPR (French venture capital funds), FCPI (French innovation funds), FIP (Proximity investment fund)) and FPCI (Fund for Promotion of Industrial Competitiveness) OPCI (real estate collective investment undertakings) and OPPCI (professional real estate collective investment undertakings) 		
- Other UCI units or shares		
- France	3.90	3.89

Portfolio breakdown by Country

	% net assets	% Total assets
Warrants, certificates of deposit, promissory notes and mortgage notes		
Total	99.60	99.39

Changes in the composition of the securities portfolio

	Acquisitions	Sales
Eligible financial securities and money market instruments entered for trading on a regulated market within the meaning of Article L422-1		
Capital securities issued by joint stock companies	31,575,661.85	25,746,358.43
Debt instruments, excluding commercial papers and certificates of deposit	-	-
Eligible financial securities and money market instruments entered for trading on another regulated market, operating regularly, recognised and open to the public, whose registered office is situated in a Member State of the European Union or in another State that is party to the agreement on the European Economic Area		
Capital securities issued by joint stock companies	-	-
Debt instruments, excluding commercial papers and certificates of deposit	-	-
Eligible financial securities and money market instruments admitted for official trading on a stock exchange of a third country or on another recognised, regulated market of a third country that operates regularly and is open to the public, unless this stock exchange or market is included in a list drawn up by the French Financial Markets Authority or unless the choice of this stock exchange or market is legally specified or specified by the regulations or the articles of association of the undertaking for collective investment in transferable securities		
Capital securities issued by joint stock companies	-	1,936,440.48
Debt instruments, excluding commercial papers and certificates of deposit	-	-
Newly issued financial securities listed in Section 4 of I of Article R214-11/Section 4 of I of Article R214-32-18		
Capital securities issued by joint stock companies	-	-
Debt instruments, excluding commercial papers and certificates of deposit	-	-
Other assets: the assets listed in II of Article R214-11 of the Monetary and Financial Code or listed in I and II of Article R214-32-19		
UCI units or shares		
- General professional investment funds	-	-
- Specialised professional investment funds	-	-
 Capital investment funds (FCPR (French venture capital funds), FCPI (French innovation funds), FIP (Proximity investment fund)) and FPCI (Fund for Promotion of Industrial Competitiveness) OPCI (real estate collective investment undertakings) and OPPCI (professional real estate collective investment undertakings) 	-	-
- Other UCI units or shares	8,747,616.55	14,148,401.81
Total operations	40,323,278.40	41,831,200.72

Net asset value, number of shares and dividends

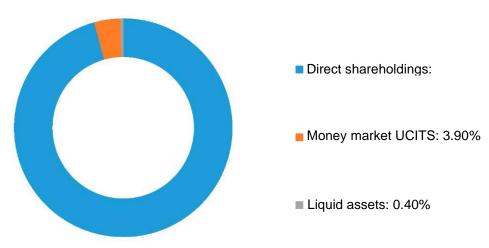
ISIN code	Class type	Share type	Share net asset	Number of securities	Net asset value of the share	Share currency
FR0010306225	I	С	33,189,210.92	16,065.06447	2,065.92	EUR
FR0010654830	R	С	66,911,252.05	366,032.24649	182.80	EUR
FR0011859198	D	D	9,744,709.47	81,958.82656	118.89	EUR

Date of dividend payment	ISIN code	Class type	Share type	Unit net amount	Unit tax credit	Unit gross amount
16/10/23	FR0011859198	D	D	0.19	-	0.19

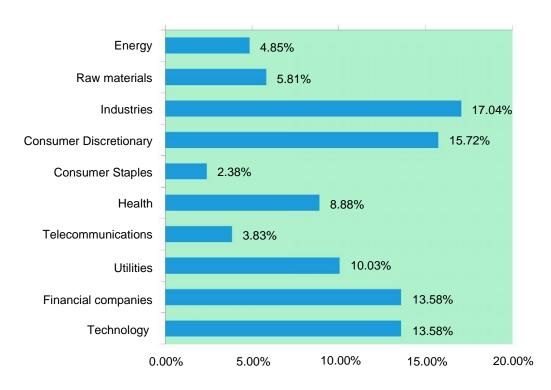
This interim report has not been certified by the UCI's statutory auditor

ANNEX

Structure of the portfolio as % of net assets



Sectoral distribution as % of assets



Performance

Performance La Française Actions Euro Capital

semi-annual Humain - I unit

Fund 2.28% 1.78% Index 3.27% 3.27%

La Française Actions Euro Capital La Française Actions Euro Capital Humain - R unit

Humain - D unit

1.78% 3.27%

Performance annual

La Française Actions Euro Capital

Humain - I unit

Fund 15.97% Index 18.55% La Française Actions Euro Capital

Humain - R unit

14.82% 18.55%

La Française Actions Euro Capital

Humain - D unit

14.83% 18.55%

Index: LFIP Actions Euro index

Voting rights

holds shares at a level greater than 2% yes

Main operations

			Type of instrumen			
Type of transaction	ISIN	Name of the instrument	t	Quantity	Amount	Currency
Purchase	FR0010609115	La Française Trésorerie ISR - I unit	Fund	16	-1,738,493.92	EUR
Purchase	DE000A1PHFF7	Hugo Boss Ag -ORD	Share	22,204	-1,674,006.19	EUR
Purchase	GB00B1XZS820	Anglo American Plc	Share	57,344	-1,630,258.05	EUR
Purchase	FR0000130809	Société Générale	Share	69,559	-1,618,144.06	EUR
Purchase	FR0014003TT8	Dassault Systemes	Share	43,234	-1,497,219.36	EUR
Sale	IE000S9YS762(EUR)	NEW LINDE PLC (EUR)	Share	-9,048	3,170,701.5	EUR
Sale	FR0010609115	La Française Trésorerie ISR - I unit	Fund	-17.8	1,951,888.73	EUR
Sale	FR0010609115	La Française Trésorerie ISR - I unit	Fund	-15	1,625,726.25	EUR
Sale	FR0010609115	La Française Trésorerie ISR - I unit	Fund	-14.5	1,595,730.8	EUR
Sale	FR0010609115	La Française Trésorerie ISR - I unit	Fund	-13.7	1,504,691.96	EUR

Dividends paid

ISIN	Name of the instrument	Date	Dividend amount	Dividend currency
FR0011859198	La Française Actions Euro Capital Humain - D unit	16/10/2023 00:00	0.2	EUR



Semi-annual report as at 29 December 2023

Legal form: SICAV

Management company: LA FRANCAISE ASSET MANAGEMENT

128 boulevard Raspail, 75006 Paris, France

Custodian: BNP PARIBAS SA

Statutory auditor: Deloitte & Associés

Contents

Statement of assets	3
Portfolio breakdown by Currency	4
Portfolio breakdown by Economic Sector	5
Portfolio breakdown by Country	7
Transactions affecting the securities portfolio breakdown	9
Asset value, number of shares and dividends	10
Anney	11

Statement of assets

	Net asset value (EUR k)
Eligible financial securities detailed in Section 1 of I in Article L214-20/Section 1 of I in Article L214-24-55	
Capital securities issued by joint stock companies	-
Debt instruments, excluding commercial papers and certificates of deposit	145,276.34
Bank assets	4,789.73
Other assets held by the UCI	
Deposits	-
UCI units or shares	-
Temporary securities transactions	3,148.34
Financial futures	-
Other financial instruments	-
Receivables	46,927.58
- Forward exchange transactions	46,684.28
- Other	243.31
Total assets held by the UCI	200,141.99
Liabilities	
Financial instruments	-2,319.99
- Sales of financial instruments	-
- Temporary securities transactions	-2,319.99
Financial futures	-
Payables	-47,429.61
- Forward exchange transactions	-46,554.06
- Other	-875.55
Financial accounts	-
Net asset value	150,392.39

Portfolio breakdown by Currency

	% net assets	% Total assets
Eligible financial securities and money market instruments entered for trading on a regulated market within the meaning of Article L422-1		
Capital securities issued by joint stock companies		
Debt instruments, excluding commercial papers and certificates of deposit		
EUR	67.82	50.96
GBP	8.67	6.52
Eligible financial securities and money market instruments entered for trading on another regulated market, operating regularly, recognised and open to the public, whose registered office is situated in a Member State of the European Union or in another State that is party to the agreement on the European Economic Area		
Capital securities issued by joint stock companies		
Debt instruments, excluding commercial papers and certificates of deposit		
Eligible financial securities and money market instruments admitted for official trading on a stock exchange of a third country or on another recognised, regulated market of a third country that operates regularly and is open to the public, unless this stock exchange or market is included in a list drawn up by the French Financial Markets Authority or unless the choice of this stock exchange or market is legally specified or specified by the regulations or the articles of association of the undertaking for collective investment in transferable securities		
Capital securities issued by joint stock companies		
Debt instruments, excluding commercial papers and certificates of deposit		
EUR	0.60	0.45
Newly issued financial securities listed in Section 4 of I of Article R214-11/Section 4 of I of Article R214-32-18		
Capital securities issued by joint stock companies		
Debt instruments, excluding commercial papers and certificates of deposit		
USD	19.51	14.66
Other assets: the assets listed in II of Article R214-11 of the Monetary and Financial Code or listed in I and II of Article R214-32-19		
UCI units or shares		
- General professional investment funds		
- Specialised professional investment funds		
 Capital investment funds (FCPR (French venture capital funds), FCPI (French innovation funds), FIP (Proximity investment fund)) and FPCI (Fund for Promotion of Industrial Competitiveness) OPCI (real estate collective investment undertakings) and OPPCI (professional real estate collective investment undertakings) 		
- Other UCI units or shares		
Warrants, certificates of deposit, promissory notes and mortgage notes		
Total	96.60	72.59

Portfolio breakdown by Economic Sector

	% net assets	% Total assets
Eligible financial securities and money market instruments entered for trading on a regulated market within the meaning of Article L422-1		
Capital securities issued by joint stock companies		
Debt instruments, excluding commercial papers and certificates of deposit		
- Aviation	0.98	0.74
- Agriculture	0.70	0.53
- Insurance	1.01	0.76
- Audiovisual	1.14	0.86
- Other credit agencies	2.79	2.10
- Banks and insurance	23.00	17.29
- Consumer goods	1.83	1.37
- Construction and construction materials	3.29	2.47
- Distribution - Commerce	4.53	3.41
- Energy distribution	1.68	1.26
- Electrical - Electronics	1.19	0.89
- Holding and financial companies	0.68	0.51
- Hospitality - Leisure	0.53	0.40
- Real estate and housing	1.37	1.03
- Packaging and paper industry	2.73	2.05
- Internet	5.14	3.87
- Machines and vehicles	5.86	4.41
- Chemical products	0.58	0.44
- Pharmaceutical products	2.27	1.71
- Advertising - Communications	0.39	0.29
- Miscellaneous services	10.00	7.51
- Steel industry, ore and metals	0.41	0.31
- Telecommunications	3.63	2.73
- Textiles and clothing	0.62	0.47
- Transport and transport equipment	0.13	0.10
Eligible financial securities and money market instruments entered for trading on another regulated market, operating regularly, recognised and open to the public, whose registered office is situated in a Member State of the European Union or in another State that is party to the agreement on the European Economic Area		
Capital securities issued by joint stock companies		
Debt instruments, excluding commercial papers and certificates of deposit		
Eligible financial securities and money market instruments admitted for official trading on a stock exchange of a third country or on another recognised, regulated market of a third country that operates regularly and is open to the public, unless this stock exchange or market is included in a list drawn up by the French Financial Markets Authority or unless the choice of this stock exchange or market is specified by		

Portfolio breakdown by Economic Sector

	% net assets	% Total assets
the law or by the regulations or the articles of association of the undertaking for collective investment in transferable securities		
Capital securities issued by joint stock companies		
Debt instruments, excluding commercial papers and certificates of deposit		
- Textiles and clothing	0.60	0.45
Newly issued financial securities listed in Section 4 of I of Article R214-11/Section 4 of I of Article R214-32-18		
Capital securities issued by joint stock companies		
Debt instruments, excluding commercial papers and certificates of deposit		
- Audiovisual	2.10	1.58
- Banks and insurance	6.38	4.80
- Consumer goods	0.60	0.45
- Wood and raw materials	1.21	0.91
- Offices	0.48	0.36
- Construction and construction materials	0.46	0.35
- Distribution - Commerce	0.31	0.23
- Real estate and housing	0.53	0.40
- Internet	0.29	0.21
- Machines and vehicles	0.72	0.54
- Chemical products	0.30	0.22
- Pharmaceutical products	2.83	2.13
- Advertising - Communications	0.36	0.27
- Miscellaneous services	2.00	1.50
- Telecommunications	0.94	0.70
Other assets: the assets listed in II of Article R214-11 of the Monetary and Financial Code or listed in I and II of Article R214-32-19		
UCI units or shares		
- General professional investment funds	-	-
- Specialised professional investment funds	-	-
 Capital investment funds (FCPR (French venture capital funds), FCPI (French innovation funds), FIP (Proximity investment fund)) and FPCI (Fund for Promotion of Industrial Competitiveness) OPCI (real estate collective investment undertakings) and OPPCI (professional real estate collective investment undertakings) 	-	-
- Other UCI units or shares	-	-
Warrants, certificates of deposit, promissory notes and mortgage notes		
Total	96.60	72.59

Portfolio breakdown by Country

	% net assets	% Total assets
Eligible financial securities and money market instruments entered for trading on a regulated market within the meaning of Article L422-1		
Capital securities issued by joint stock companies		
Debt instruments, excluding commercial papers and certificates of deposit		
- Germany	6.57	4.94
- Austria	0.21	0.16
- Belgium	2.41	1.81
- Denmark	0.63	0.48
- Spain	9.90	7.44
- United States of America	4.52	3.40
- Finland	1.29	0.97
- France	15.69	11.79
- Greece	0.74	0.55
- Ireland	3.03	2.27
- Iceland	0.75	0.56
- Italy	8.19	6.16
- Luxembourg (Grand Duchy)	1.89	1.42
- Norway	0.63	0.48
- Netherlands	7.67	5.76
- Poland (Republic)	0.81	0.61
- Portugal	1.62	1.22
- United Kingdom	7.70	5.79
- Sweden	2.02	1.52
- Czechia (Czech Republic)	0.22	0.16
Eligible financial securities and money market instruments entered for trading on another regulated market, operating regularly, recognised and open to the public, whose registered office is situated in a Member State of the European Union or in another State that is party to the agreement on the European Economic Area		
Capital securities issued by joint stock companies		
Debt instruments, excluding commercial papers and certificates of deposit		
Eligible financial securities and money market instruments admitted for official trading on a stock exchange of a third country or on another recognised, regulated market of a third country that operates regularly and is open to the public, unless this stock exchange or market is included in a list drawn up by the French Financial Markets Authority or unless the choice of this stock exchange or market is legally specified or specified by the regulations or the articles of association of the undertaking for collective investment in transferable securities		
Capital securities issued by joint stock companies		
Debt instruments, excluding commercial papers and certificates of deposit		
- United States of America	0.60	0.45

Portfolio breakdown by Country

	% net assets	% Total assets
Newly issued financial securities listed in Section 4 of I of Article R214-11/Section 4 of I of Article R214-32-18		
Capital securities issued by joint stock companies		
Debt instruments, excluding commercial papers and certificates of deposit		
- Germany	0.72	0.54
- Cayman Islands	0.46	0.35
- Canada	0.40	0.30
- Spain	0.83	0.62
- United States of America	10.44	7.85
- Finland	0.53	0.40
- France	0.75	0.57
- Ireland	1.98	1.49
- Italy	0.75	0.57
- Netherlands	0.72	0.54
- United Kingdom	1.93	1.45
Other assets: the assets listed in II of Article R214-11 of the Monetary and Financial Code or listed in I and II of Article R214-32-19		
UCI units or shares		
- General professional investment funds		
- Specialised professional investment funds		
 Capital investment funds (FCPR (French venture capital funds), FCPI (French innovation funds), FIP (Proximity investment fund)) and FPCI (Fund for Promotion of Industrial Competitiveness) OPCI (real estate collective investment undertakings) and OPPCI (professional real estate collective investment undertakings) 		
- Other UCI units or shares		
Warrants, certificates of deposit, promissory notes and mortgage notes		
Total	96.60	72.59

Changes in the composition of the securities portfolio

	Acquisitions	Sales
Eligible financial securities and money market instruments entered for trading on a regulated market within the meaning of Article L422-1		
Capital securities issued by joint stock companies	-	-
Debt instruments, excluding commercial papers and certificates of deposit	45,114,798.54	97,541,384.36
Eligible financial securities and money market instruments entered for trading on another regulated market, operating regularly, recognised and open to the public, whose registered office is situated in a Member State of the European Union or in another State that is party to the agreement on the European Economic Area		
Capital securities issued by joint stock companies	-	-
Debt instruments, excluding commercial papers and certificates of deposit	-	-
Eligible financial securities and money market instruments admitted for official trading on a stock exchange of a third country or on another recognised, regulated market of a third country that operates regularly and is open to the public, unless this stock exchange or market is included in a list drawn up by the French Financial Markets Authority or unless the choice of this stock exchange or market is legally specified or specified by the regulations or the articles of association of the undertaking for collective investment in transferable securities		
Capital securities issued by joint stock companies	-	-
Debt instruments, excluding commercial papers and certificates of deposit	1,042,912.88	2,787,497.04
Newly issued financial securities listed in Section 4 of I of Article R214-11/Section 4 of I of Article R214-32-18		
Capital securities issued by joint stock companies	-	-
Debt instruments, excluding commercial papers and certificates of deposit	7,419,833.04	15,028,065.72
Other assets: the assets listed in II of Article R214-11 of the Monetary and Financial Code or listed in I and II of Article R214-32-19		
UCI units or shares		
- General professional investment funds	-	-
- Specialised professional investment funds	-	-
 Capital investment funds (FCPR (French venture capital funds), FCPI (French innovation funds), FIP (Proximity investment fund)) and FPCI (Fund for Promotion of Industrial Competitiveness) OPCI (real estate collective investment undertakings) and OPPCI (professional real estate collective investment undertakings) 		-
- Other UCI units or shares	-	-
Total operations	53,577,544.46	115,356,947.12

Net asset value, number of shares and dividends

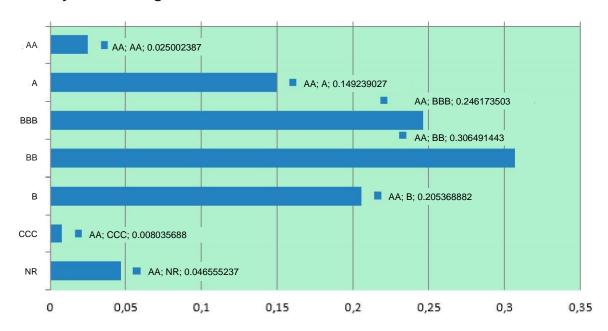
ISIN code	Class type	Share type	Share net asset	Number of securities	Net asset value of the share	Share currency
FR0013431152	D	D	11,303,783.97	113,697.342	99.41	EUR
FR0013431178	S	D	3,981,343.91	3,996.470	996.21	EUR
FR0013431186	R	С	40,767,202.48	396,957.680	102.69	EUR
FR0013431194	1	С	53,169,528.39	51,271.644	1,037.01	EUR
FR0013458239	ID	D	22,535,321.02	22,999.578	979.81	EUR
FR0013467032	TD	D	322,040.05	3,125.498	103.03	EUR
FR0013467040	TC	С	9,866,318.38	87,477.352	112.78	EUR
FR0013527348	С	С	8,446,848.76	80,647.970	104.73	EUR

Date of dividend payment	ISIN code	Class type	Share type	Unit net amount	Unit tax credit	Unit gross amount
16/10/23	FR0013431152	D	D	1.70	-	1.70
16/10/23	FR0013431178	S	D	30.00	-	30.00
16/10/23	FR0013458239	ΙD	D	20.00	-	20.00
16/10/23	FR0013467032	TD	D	4.00	-	4.00

This interim report has not been certified by the UCI's statutory auditor

ANNEX

Breakdown by issuer rating as % of assets



Performance

	La Française								
	Carbon								
Half-yearly	Impact 2026 -								
performance	D unit	S unit	R unit	l unit	ID unit	TC unit	TD unit	C unit	
Fund	5.67%	6.23%	5.68%	6.00%	6.00%	6.00%	6.00%	5.88%	
Index	_	_	_	_	_	_	_	-	

	La Française							
	Carbon							
Annual	Impact 2026 -							
performance	D unit	S unit	R unit	l unit	ID unit	TC unit	TD unit	C unit
Fund	8.87%	10.01%	8.87%	9.53%	9.53%	9.53%	9.53%	9.30%
Index	-	-	-	_	_	-	-	=

Voting rights

holds more than 2% of shares no

Main operations

Type of transaction	ISIN	Name of the instrument	Type of instrument	Quantity	Amount	Currency
Purchase	FR001400D7M0	Ald International 4.75% 13/10/2025	Bond	18	- 1,877,621.92	EUR
Purchase	USU46093AA51	Iqvia Inc 5.00% 15/05/2027	Bond	1900	- 1,726,734.72	EUR
Purchase	XS2079388828	Dufry One Bv 2.00% 15/02/2027	Bond	1800	-1,669,000	EUR
Purchase	US1248EPBT92	Charter Communications Inc 5.13% 01/05/2027	Bond	1800	- 1,544,601.93	EUR
Purchase	BE6327660591	Sagerpar / Groupe Bruxelles Lambert Sa 0.00% Cv 01/04/2026	Bond	16	-1,439,040	EUR
Sale	XS2333565815	Dufry One Bv 3.625% 15/04/2026	Bond	-1,600	1,675,094.25	EUR
Sale	XS2112335752	Zodiak Media Sa 6.500% 01/03/2026	Bond	-1,600	1,621,733.33	EUR
Sale	XS2342910689	Afflelou Sas 4.25% 19/05/2026	Bond	-1,550	1,515,473.75	EUR
Sale	XS2240463674	Lorca Telecom Bondco 4.00% 18/09/2027	Bond	-1,600	1,504,622.22	EUR
Sale	XS2092610141	Mooney Group Spa EUR3M+387.5bp 17/12/2026	Bond	-1,510	1,495,103.18	EUR

Dividends paid

ISIN	Name of the instrument	Date	Dividend amount	Dividend currency
ED00404044E0	La Française Carbon Impact 2026 - D	40/40/2022	4.7	ELID
FR0013431152	units	16/10/2023	1.7	EUR
	La Française Carbon Impact 2026 - S			
FR0013431178	units	16/10/2023	30	EUR
	La Française Carbon Impact 2026 - ID			
FR0013458239	units	16/10/2023	20	EUR
	La Française Carbon Impact 2026 - TD			
FR0013467032	units	16/10/2023	4	EUR

Loans-Borrowing:

TRANSPARENCY OF SECURITIES FINANCING OPERATIONS AND RE-USE OF FINANCIAL INSTRUMENTS SFTR REGULATION

In the accounting currency of the UCI

_	ecurities ending	Securities borrowing	Repurchase agreements	Securities repurchas e	TRS
---	---------------------	-------------------------	--------------------------	------------------------	-----

1. General information

1.1. Amount of securities and commodities loaned (as a % net assets).

-	Loaned assets
145,276,339.52	Assets available to be loaned
0.00%	% of assets loaned

1.2. Amount of assets in each type of securities financing transaction and total return swaps expressed in absolute value (in the currency of the undertaking for collective investment) and in proportion to the assets under management of the organisation of the UCI.

Absolute value	749,672.63	2,312,631.89		
% of assets under management	0.50%	1.54%	·	

2. Data on the concentration

2.1. The ten largest collateral issuers for all types of securities financing transactions and total return swaps (breakdown of collateral and commodity volumes received according to issuer names).

100% of		
guarantees	100% of guarantees	
received in	received in collateral	
collateral cash	cash	

2.2. The top ten counterparties for each type of securities financing transaction and total return swaps separately (name of counterparty and gross volume of outstanding transactions).

Name 1	Morgan Stanley	JP Morgan ag	
Amount 1	749,672.63	262,410.00	
Name 2		BNP Paribas France	
Amount 2		670,443.20	

Name 3	CM-CIC	
Amount 3	1,379,778.69	
Name 4		
Amount 4		
Name 5		
Amount 5		
Name 6		
Amount 6		
Name 7		
Amount 7		
Name 8		
Amount 8		
Name 9		
Amount 9		

³ Aggregated transaction data for each type of securities financing transaction and total return swap contracts separately broken down according to the following categories

3.1. Type and quality of the collateral

Туре			
Shares			
bonds			
UCI			
NDS			
Cash	749,672.63	2,312,631.89	
Rating or literary			

3.2. Collateral maturity

Less than 1 day			
1 day to 1 week			
1 week to 1 month			
1 to 3 month(s)			
3 months to 1 year			
more than 1 year			
open	Х	х	

3.3. Collateral currency

3.4. Maturity of securities financing transactions and total return swaps

Less than 1 day			
1 day to 1 week			
1 week to 1 month			
1 to 3 month(s)			
3 months to 1 year			
more than 1 year			
open	749,672.63	2,312,631.89	

3.5. Countries where the counterparties are established

Country 1	Germany	Germany	
Country 2		France	
Country 3		France	
Country X			

3.6. Regulation and compensation

Tripartite			
Main counterparty			
Bilateral	749,672.63	2,312,631.89	

4. Collateral reuse data (collateral)

Maximum authorised (%)		100%	
Actual amount		0%	
Income on cash collateral	Eonia	-	

5. Retention of collateral received by the undertaking for collective investment as part of the securities financing transactions and total return swaps

Number of custodians	1
Custodian 1	BPSS PARIS

6. Retention of collateral provided by the undertaking for collective investment as part of the securities financing transactions and total return swaps

Separate accounts (%)	100	100	
Grouped accounts (%)			
Other accounts (%)		-	

7. Income and cost data for each type of securities financing transaction and total return swap

7.1. .

Income

UCI (absolute value)	€2,095.54	€68,042.62	
UCI (% of total income)	100	100	
Manager (absolute value)		•	
Manager (% of total income)			
Third party (absolute value)		-	
Third party (% of total income)		-	

7.2. Costs

UCI (absolute value)			
UCI (% of total income)			
Manager (absolute value)		-	
Manager (% of total income)			
Third party (absolute value)		-	
Third party (% of total income)		-	



Semi-annual report as at 29 December

Legal form: SICAV

Management company: LA FRANCAISE ASSET MANAGEMENT

128 boulevard Raspail, 75006 Paris, France

Custodian: BNP PARIBAS SA

Statutory auditor: Deloitte & Associés

Contents

Statement of assets	3
Portfolio breakdown by Currency	4
Portfolio breakdown by Economic Sector	5
Portfolio breakdown by Country	7
Transactions affecting the securities portfolio breakdown	9
Asset value, number of shares and dividends	10
Annex	11

Statement of assets

	Net asset value (EUR k)
Eligible financial securities detailed in Section 1 of I in Article L214-20/Section 1 of I in Article L214-24-55	
Capital securities issued by joint stock companies	-
Debt instruments, excluding commercial papers and certificates of deposit	147,851.60
Bank assets	3,255.15
Other assets held by the UCI	
Deposits	-
UCI units or shares	-
Temporary securities transactions	545.38
Financial futures	375.90
Other financial instruments	-
Receivables	73,568.63
- Forward exchange transactions	73,090.39
- Other	478.24
Total assets held by the UCI	225,596.65
Liabilities	
Financial instruments	-408.74
- Sales of financial instruments	-
- Temporary securities transactions	-408.74
Financial futures	-27.24
Payables	-74,106.20
- Forward exchange transactions	-73,141.64
- Other	-964.56
Financial accounts	-1.07
Net asset value	151,053.39

Portfolio breakdown by Currency

	% net assets	% Total assets
Eligible financial securities and money market instruments entered for trading on a regulated market within the meaning of Article L422-1		
Capital securities issued by joint stock companies		
Debt instruments, excluding commercial papers and certificates of deposit		
EUR	50.46	33.78
GBP	2.44	1.64
SEK	2.48	1.66
Eligible financial securities and money market instruments entered for trading on another regulated market, operating regularly, recognised and open to the public, whose registered office is situated in a Member State of the European Union or in another State that is party to the agreement on the European Economic Area		
Capital securities issued by joint stock companies		
Debt instruments, excluding commercial papers and certificates of deposit		
Eligible financial securities and money market instruments admitted for official trading on a stock exchange of a third country or on another recognised, regulated market of a third country that operates regularly and is open to the public, unless this stock exchange or market is included in a list drawn up by the French Financial Markets Authority or unless the choice of this stock exchange or market is legally specified or specified by the regulations or the articles of association of the undertaking for collective investment in transferable securities		
Capital securities issued by joint stock companies		
Debt instruments, excluding commercial papers and certificates of deposit		
AUD	3.70	2.48
Newly issued financial securities listed in Section 4 of I of Article R214-11/Section 4 of I of Article R214-32-18		
Capital securities issued by joint stock companies		
Debt instruments, excluding commercial papers and certificates of deposit		
USD	38.79	25.98
Other assets: the assets listed in II of Article R214-11 of the Monetary and Financial Code or listed in I and II of Article R214-32-19		
UCI units or shares		
- General professional investment funds		
- Specialised professional investment funds		
 Capital investment funds (FCPR (French venture capital funds), FCPI (French innovation funds), FIP (Proximity investment fund)) and FPCI (Fund for Promotion of Industrial Competitiveness) OPCI (real estate collective investment undertakings) and OPPCI (professional real estate collective investment undertakings) 		
- Other UCI units or shares		
Warrants, certificates of deposit, promissory notes and mortgage notes		
Total	97.88	65.54

Portfolio breakdown by Economic Sector

	% net assets	% Total assets
Eligible financial securities and money market instruments entered for trading on a regulated market within the meaning of Article L422-1		
Capital securities issued by joint stock companies		
Debt instruments, excluding commercial papers and certificates of deposit		
- Insurance	3.11	2.08
- Audiovisual	0.83	0.56
- Other credit agencies	0.85	0.57
- Banks and insurance	27.16	18.19
- Consumer goods	0.41	0.28
- Construction and construction materials	1.28	0.85
- Distribution - Commerce	0.20	0.13
- Energy distribution	0.71	0.48
- Entertainment	0.32	0.22
- Packaging and paper industry	0.68	0.46
- Internet	0.63	0.42
- Machines and vehicles	6.14	4.11
- Government/county bonds	1.88	1.26
- Software, computers	0.45	0.30
- Chemical products	0.79	0.53
- Pharmaceutical products	1.50	1.00
- Advertising - Communications	0.59	0.39
- Miscellaneous services	5.02	3.36
- Telecommunications	2.09	1.40
- Textiles and clothing	0.42	0.28
- Transport and transport equipment	0.32	0.21
Eligible financial securities and money market instruments entered for trading on another regulated market, operating regularly, recognised and open to the public, whose registered office is situated in a Member State of the European Union or in another State that is party to the agreement on the European Economic Area		
Capital securities issued by joint stock companies		
Debt instruments, excluding commercial papers and certificates of deposit		
Eligible financial securities and money market instruments admitted for official trading on a stock exchange of a third country or on another recognised, regulated market of a third country that operates regularly and is open to the public, unless this stock exchange or market is included in a list drawn up by the French Financial Markets Authority or unless the choice of this stock exchange or market is legally specified or specified by the regulations or the articles of association of the undertaking for collective investment in transferable securities		
Capital securities issued by joint stock companies		
Debt instruments, excluding commercial papers and certificates of deposit		

Portfolio breakdown by Economic Sector

	% net assets	% Total assets
- Banks and insurance	3.70	2.48
Newly issued financial securities listed in Section 4 of I of Article R214-11/Section 4 of I of Article R214-32-18		
Capital securities issued by joint stock companies		
Debt instruments, excluding commercial papers and certificates of deposit		
- Audiovisual	0.24	0.16
- Other credit agencies	0.91	0.61
- Banks and insurance	33.77	22.61
- Offices	0.37	0.25
- Distribution - Commerce	0.12	0.08
- Entertainment	0.37	0.25
- Machines and vehicles	1.27	0.85
- Pharmaceutical products	1.15	0.77
- Miscellaneous services	0.37	0.25
- Telecommunications	0.24	0.16
Other assets: the assets listed in II of Article R214-11 of the Monetary and Financial Code or listed in I and II of Article R214-32-19		
UCI units or shares		
- General professional investment funds	-	-
- Specialised professional investment funds	-	-
 Capital investment funds (FCPR (French venture capital funds), FCPI (French innovation funds), FIP (Proximity investment fund)) and FPCI (Fund for Promotion of Industrial Competitiveness) OPCI (real estate collective investment undertakings) and OPPCI (professional real estate collective investment undertakings) 	-	-
- Other UCI units or shares	-	-
Warrants, certificates of deposit, promissory notes and mortgage notes		
Total	97.88	65.54

Portfolio breakdown by Country

	% net assets	% Total assets
Eligible financial securities and money market instruments entered for trading on a regulated market within the meaning of Article L422-1		
Capital securities issued by joint stock companies		
Debt instruments, excluding commercial papers and certificates of deposit		
- Germany	3.56	2.38
- Belgium	0.96	0.64
- Canada	1.26	0.85
- Denmark	2.03	1.36
- Spain	4.17	2.80
- United States of America	4.30	2.88
- Finland	0.52	0.35
- France	8.24	5.52
- Ireland	3.16	2.12
- Iceland	0.64	0.43
- Italy	5.09	3.41
- Luxembourg (Grand Duchy)	0.53	0.36
- Netherlands	9.56	6.40
- Poland (Republic)	0.71	0.48
- Portugal	1.26	0.84
- United Kingdom	5.11	3.42
- Sweden	2.78	1.86
- Switzerland	1.21	0.81
- Czechia (Czech Republic)	0.29	0.19
Eligible financial securities and money market instruments entered for trading on another regulated market, operating regularly, recognised and open to the public, whose registered office is situated in a Member State of the European Union or in another State that is party to the agreement on the European Economic Area		
Capital securities issued by joint stock companies		
Debt instruments, excluding commercial papers and certificates of deposit		
Eligible financial securities and money market instruments admitted for official trading on a stock exchange of a third country or on another recognised, regulated market of a third country that operates regularly and is open to the public, unless this stock exchange or market is included in a list drawn up by the French Financial Markets Authority or unless the choice of this stock exchange or market is legally specified or specified by the regulations or the articles of association of the undertaking for collective investment in transferable securities		
Capital securities issued by joint stock companies		
Debt instruments, excluding commercial papers and certificates of deposit		
- Australia	3.47	2.32
- France	0.24	0.16

Portfolio breakdown by Country

	% net assets	% Total assets
Newly issued financial securities listed in Section 4 of I of Article R214-11/Section 4 of I of Article R214-32-18		
Capital securities issued by joint stock companies		
Debt instruments, excluding commercial papers and certificates of deposit		
- Australia	1.09	0.73
- Canada	3.98	2.67
- United States of America	12.07	8.08
- France	4.56	3.05
- Ireland	0.31	0.21
- Italy	1.01	0.68
- Japan	4.15	2.78
- Netherlands	3.96	2.65
- United Kingdom	6.62	4.43
- Sweden	0.91	0.61
- Switzerland	0.13	0.09
Other assets: the assets listed in II of Article R214-11 of the Monetary and Financial Code or listed in I and II of Article R214-32-19		
UCI units or shares		
- General professional investment funds		
- Specialised professional investment funds		
 Capital investment funds (FCPR (French venture capital funds), FCPI (French innovation funds), FIP (Proximity investment fund)) and FPCI (Fund for Promotion of Industrial Competitiveness) OPCI (real estate collective investment undertakings) and OPPCI (professional real estate collective investment undertakings) 		
- Other UCI units or shares		
Warrants, certificates of deposit, promissory notes and mortgage notes		
Total	97.88	65.54

Changes in the composition of the securities portfolio

	Acquisitions	Sales
Eligible financial securities and money market instruments entered for trading on a regulated market within the meaning of Article L422-1		
Capital securities issued by joint stock companies	-	-
Debt instruments, excluding commercial papers and certificates of deposit	66,973,464.98	60,061,772.74
Eligible financial securities and money market instruments entered for trading on another regulated market, operating regularly, recognised and open to the public, whose registered office is situated in a Member State of the European Union or in another State that is party to the agreement on the European Economic Area		
Capital securities issued by joint stock companies	-	-
Debt instruments, excluding commercial papers and certificates of deposit	-	-
Eligible financial securities and money market instruments admitted for official trading on a stock exchange of a third country or on another recognised, regulated market of a third country that operates regularly and is open to the public, unless this stock exchange or market is included in a list drawn up by the French Financial Markets Authority or unless the choice of this stock exchange or market is legally specified or specified by the regulations or the articles of association of the undertaking for collective investment in transferable securities		
Capital securities issued by joint stock companies	-	-
Debt instruments, excluding commercial papers and certificates of deposit	-	790,815.47
Newly issued financial securities listed in Section 4 of I of Article R214-11/Section 4 of I of Article R214-32-18		
Capital securities issued by joint stock companies	-	-
Debt instruments, excluding commercial papers and certificates of deposit	18,966,299.89	12,403,870.49
Other assets: the assets listed in II of Article R214-11 of the Monetary and Financial Code or listed in I and II of Article R214-32-19		
UCI units or shares		
- General professional investment funds	-	-
- Specialised professional investment funds	-	-
 Capital investment funds (FCPR (French venture capital funds), FCPI (French innovation funds), FIP (Proximity investment fund)) and FPCI (Fund for Promotion of Industrial Competitiveness) OPCI (real estate collective investment undertakings) and OPPCI (professional real estate collective investment undertakings) 		-
- Other UCI units or shares	-	-
Total operations	85,939,764.87	73,256,458.70

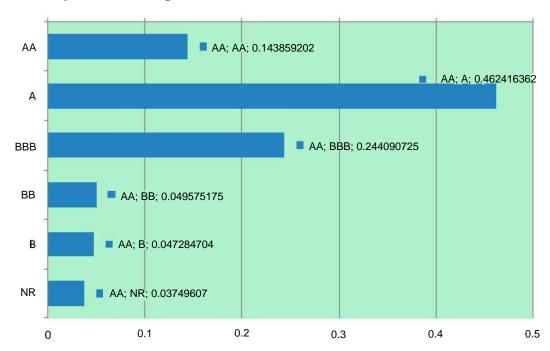
Net asset value, number of shares and dividends

ISIN code	Class type	Share type	Share net asset	Number of securities	Net asset value of the share	Share currency
FR0007053640	СО	С	5,927,880.86	3,748.03	1,581.60	EUR
FR0012890333	RO	С	3,899,107.98	37,943.555	102.76	EUR
FR0013439148	R	С	3,774,585.17	36,524.922	103.34	EUR
FR0013439155	S	С	81,672,887.85	77,486.092	1,054.03	EUR
FR0013439163	1	С	41,089,105.86	39,398.451	1,042.91	EUR
FR0013481785	TC	С	14,610,133.95	139,987.114	104.36	EUR
FR001400D724	T C USD H	С	79,692.41	810.00	108.67	USD

This interim report has not been certified by the UCI's statutory auditor

ANNEX

Breakdown by issuer rating as % of assets



Performance

Half-yearly performance	0 unit	0 unit	La Française Carbon Impact R Floating Rates - S unit	unit	unit	TC unit	La Française Carbon Impact Floating Rates - T C USD H unit
Fund	3.45%	3.27%	3.51%	3.45%	3.27%	3.44%	3.58%
Index	1.96%	1.96%	1.96%	1.96%	2.52%	1.96%	3.16%
	La Française	La Francaise	La Francaise	La Francaise	La Française	La Francaise	La Française

Floating Rates - Floating Rates - R Floating Rates - S Floating Rates - I Floating Rates - R Floating Rates -

unit

Carbon Impact

6.66%

3.51%

Carbon Impact

6.28%

4.66%

unit

Carbon Impact

6.66%

3.51%

TC unit

Carbon Impact

Floating Rates -

T C USD H unit

7.99%

6.18%

Index: SOFR + 150 bp

Annual

Fund

Index

performance

Carbon Impact

6.66%

3.51%

C 0 unit

Carbon Impact

6.30%

3.51%

0 unit

Carbon Impact

6.80%

3.51%

unit

Voting rights

holds shares at a level greater than 2% no

Main operations

Type of transaction	ISIN	Name of the instrument	Type of instrument	Quantity	Amount	Curren cy
Purchase	FR0010466938	OAT 4.25% 25/10/23	Bond	5,000,000	-5,161,680.82	EUR
Purchase	FR0014001N46	French State 0.00% 25/02/2024	Bond	4,000,000	-3,951,200	EUR
Purchase	FR0014001N46	French State 0.00% 25/02/2024	Bond	3,000,000	-2,974,830	EUR
Purchase	FR0010466938	OAT 4.25% 25/10/23	Bond	2,000,000	-2,078,959.45	EUR
Purchase	XS1951220596	Caixa Bank 3.75% 15/02/2029	Bond	16	-1,627,438.9	EUR
Sale	FR0010466938	OAT 4.25% 25/10/23	Bond	3,000,000	3,089,325.2	EUR
Sale	FR0010466938	OAT 4.25% 25/10/23	Bond	2,000,000	2,073,551.78	EUR
Sale	FR0010466938	OAT 4.25% 25/10/23	Bond	- 1,500,000	1,562,298.08	EUR
Sale	FR0010466938	OAT 4.25% 25/10/23	Bond	1,500,000	1,556,281.44	EUR
Sale	US00774MBA27	Aercap Ireland CAP/GLOBA SOFR + 68 bps 29/09/2023	Bond	-1,600	1,471,030.72	EUR

Loans-Borrowing:

TRANSPARENCY OF SECURITIES FINANCING OPERATIONS AND RE-USE OF FINANCIAL INSTRUMENTS SFTR REGULATION

In the accounting currency of the UCI

Securities lending	Securities borrowing		Securities repurchase	TRS
	bonowing	agreements	reparenase	

1. General information

1.1. Amount of securities and commodities loaned (as a % net assets).

-	Loaned assets	
147,851,598.60	Assets available to be loaned	
0.00%	% of loaned assets	

1.2. Amount of assets in each type of securities financing transaction and total return swaps expressed in absolute value (in the currency of the undertaking for collective investment) and in proportion to the assets under management of the organisation of the UCI.

Absolute value 134,641.05	408,120.00		
---------------------------	------------	--	--



% of assets under management	0.09%	0.27%	ı

2. Data on the concentration

2.1. The ten largest collateral issuers for all types of securities financing transactions and total return swaps (breakdown of collateral and commodity volumes received according to issuer names).

·	,	 <u> </u>	
		100% of guarantees received in collateral cash	

2.2. The top ten counterparties for each type of securities financing transaction and total return swaps separately (name of counterparty and gross volume of outstanding transactions).

Name 1	Morgan Stanley Europe SE		CM-CIC	
Amount 1	134,641.05		408,120.00	
Name 2				
Amount 2				
Name 3				
Amount 3				
Name 4				
Amount 4				
Name 5				
Amount 5				
Name 6				
Amount 6				
Name 7				
Amount 7				
Name 8		_		
Amount 8				
Name 9				
Amount 9				

3 Aggregated transaction data for each type of securities financing transaction and total return swap contracts separately broken down according to the following categories

3.1. Type and quality of the collateral

Туре			
Shares			
bonds			
UCI			
NDS			
Cash	134,641.05	408,120.00	
Rating or literary			

3.2. Collateral maturity

	Less than 1 day			
	1 day to 1 week			
	1 week to 1 month			
	1 to 3 month(s)			
	3 months to 1 year			
	more than 1 year			
	open	х	х	
3 3	Collateral currency		•	
0.0.	Currency 1		EUR	
	Currency 2			
	Currency 3			
3.4.	Maturity of securities financing trans	potions and total raturn ov	wana	
3.4.	Less than 1 day	actions and total return sv	vaps	
	1 day to 1 week			
	1 week to 1 month			
	1 to 3 month(s)			
	3 months to 1 year			
	more than 1 year			
	open	134,641.05	408,120.00	
			<u> </u>	
3.5.				
	Country 1	Germany	France	
	Country 2			
	Country 3			
	Country X			
3.6	Regulation and compensation			
0.0.	Tripartite			
	Main counterparty			
	Bilateral	134,641.05	408,120.00	
4. Collateral reuse	data (collatoral)		,	
4. Collateral reuse	Maximum authorised (%)		100%	
	Actual amount		0%	
	Income on cash collateral	Eonia	-	
5. Retention of collatotal return swaps	ateral received by the undertaking for	collective investment as p	art of the securities financing	ng transactions and
	Number of custodians		1	
	Custodian 1		BPSS PARIS	
6. Retention of colla total return swaps	ateral provided by the undertaking for	collective investment as p	part of the securities financi	ng transactions and
	Separate accounts (%)	100	100	
	Grouped accounts (%)			
	Other accounts (%)		-	
	data for each type of securities finance	cing transaction and total r	return swap	
7.1	UCI (absolute value)	_	22,625.66	
	UCI (% of total income)	100	100	
	Manager (absolute value)	100	-	
		<u> </u>	L	<u> </u>

Manager (% of total income)		_	
Third party (absolute value)		-	
Third party (% of total income)		-	

7.2. Costs

UCI (absolute value)			
UCI (% of total income)			
Manager (absolute value)		ı	
Manager (% of total income)		1	
Third party (absolute value)		1	
Third party (% of total income)		-	



Semi-annual report as at 29 December

Legal form: SICAV

Management company: LA FRANÇAISE ASSET MANAGEMENT

128 boulevard Raspail, 75006 Paris, France

Custodian: BNP PARIBAS SA

Statutory auditor: Deloitte & Associés

Contents

Statement of assets	3
Portfolio breakdown by Currency	4
Portfolio breakdown by Economic Sector	5
	_
Portfolio breakdown by Country	7
Fransactions affecting the securities portfolio breakdown	9
Asset value, number of shares and dividends	10
Annex	11

Statement of assets

	Net asset value (EUR k)
Eligible financial securities detailed in Section 1 of I in Article L214-20/Section 1 of I in Article L214-24-55	
Capital securities issued by joint stock companies	-
Debt instruments, excluding commercial papers and certificates of deposit	20,332.98
Bank assets	123.66
Other assets held by the UCI	
Deposits	-
UCI units or shares	199.13
Temporary securities transactions	-
Financial futures	-
Other financial instruments	-
Receivables	13,768.44
- Forward exchange transactions	13,501.32
- Other	267.13
Total assets held by the UCI	34,424.21
Liabilities	
Financial instruments	-
- Sales of financial instruments	-
- Temporary securities transactions	-
Financial futures	-
Payables	-13,482.36
- Forward exchange transactions	-13,466.25
- Other	-16.11
Financial accounts	-
Net asset value	20,941.85

Portfolio breakdown by Currency

	% net assets	% Total assets
Eligible financial securities and money market instruments entered for trading on a regulated market within the meaning of Article L422-1		
Capital securities issued by joint stock companies		
Debt instruments, excluding commercial papers and certificates of deposit		
EUR	33.09	20.13
GBP	3.76	2.29
Eligible financial securities and money market instruments entered for trading on another regulated market, operating regularly, recognised and open to the public, whose registered office is situated in a Member State of the European Union or in another State that is party to the agreement on the European Economic Area		
Capital securities issued by joint stock companies		
Debt instruments, excluding commercial papers and certificates of deposit		
Eligible financial securities and money market instruments admitted for official trading on a stock exchange of a third country or on another recognised, regulated market of a third country that operates regularly and is open to the public, unless this stock exchange or market is included in a list drawn up by the French Financial Markets Authority or unless the choice of this stock exchange or market is legally specified or specified by the regulations or the articles of association of the undertaking for collective investment in transferable securities		
Capital securities issued by joint stock companies		
Debt instruments, excluding commercial papers and certificates of deposit		
Newly issued financial securities listed in Section 4 of I of Article R214-11/Section 4 of I of Article R214-32-18		
Capital securities issued by joint stock companies		
Debt instruments, excluding commercial papers and certificates of deposit		
USD	60.24	36.65
Other assets: the assets listed in II of Article R214-11 of the Monetary and Financial Code or listed in I and II of Article R214-32-19		
UCI units or shares		
- General professional investment funds		
- Specialised professional investment funds		
 Capital investment funds (FCPR (French venture capital funds), FCPI (French innovation funds), FIP (Proximity investment fund)) and FPCI (Fund for Promotion of Industrial Competitiveness) OPCI (real estate collective investment undertakings) and OPPCI (professional real estate collective investment undertakings) 		
- Other UCI units or shares		
EUR	0.95	0.58
Warrants, certificates of deposit, promissory notes and mortgage notes		
Total	98.04	59.64

Portfolio breakdown by Economic Sector

	% net assets	% Total assets
Eligible financial securities and money market instruments entered for trading on a regulated market within the meaning of Article L422-1		
Capital securities issued by joint stock companies		
Debt instruments, excluding commercial papers and certificates of deposit		
- Insurance	2.48	1.51
- Audiovisual	1.58	0.96
- Consumer goods	1.03	0.62
- Construction and construction materials	1.99	1.21
- Distribution - Commerce	1.22	0.74
- Energy distribution	4.65	2.83
- Electrical - Electronics	2.47	1.50
- Real estate and housing	0.53	0.32
- Packaging and paper industry	1.00	0.61
- Internet	2.62	1.59
- Machines and vehicles	1.95	1.19
- Software, computers	0.76	0.46
- Chemical products	0.79	0.48
- Pharmaceutical products	6.34	3.86
- Miscellaneous services	3.79	2.30
- Telecommunications	2.96	1.80
- Miscellaneous industrial securities	0.70	0.42
Eligible financial securities and money market instruments entered for trading on another regulated market, operating regularly, recognised and open to the public, whose registered office is situated in a Member State of the European Union or in another State that is party to the agreement on the European Economic Area		
Capital securities issued by joint stock companies		
Debt instruments, excluding commercial papers and certificates of deposit		
Eligible financial securities and money market instruments admitted for official trading on a stock exchange of a third country or on another recognised, regulated market of a third country that operates regularly and is open to the public, unless this stock exchange or market is included in a list drawn up by the French Financial Markets Authority or unless the choice of this stock exchange or market is legally specified or specified by the regulations or the articles of association of the undertaking for collective investment in transferable securities		
Capital securities issued by joint stock companies		
Debt instruments, excluding commercial papers and certificates of deposit		
Newly issued financial securities listed in Section 4 of I of Article R214-11/Section 4 of I of Article R214-32-18		
Capital securities issued by joint stock companies		
Debt instruments, excluding commercial papers and certificates of deposit		
- Agriculture	0.64	0.39

Portfolio breakdown by Economic Sector

	% net assets	% Total assets
- Insurance	0.69	0.42
- Audiovisual	4.60	2.80
- Offices	4.06	2.47
- Construction and construction materials	5.44	3.31
- Distribution - Commerce	0.43	0.26
- Energy distribution	1.99	1.21
- Electrical - Electronics	2.29	1.39
- Real estate and housing	2.07	1.26
- Packaging and paper industry	2.36	1.43
- Internet	2.81	1.71
- Machines and vehicles	1.78	1.08
- Software, computers	3.60	2.19
- Chemical products	0.75	0.46
- Pharmaceutical products	14.21	8.64
- Advertising - Communications	0.70	0.42
- Miscellaneous services	6.00	3.65
- Steel industry, ore and metals	1.75	1.06
- Telecommunications	1.75	1.06
- Transport and transport equipment	2.34	1.42
Other assets: the assets listed in II of Article R214-11 of the Monetary and Financial Code or listed in I and II of Article R214-32-19		
UCI units or shares		
- General professional investment funds	-	-
- Specialised professional investment funds	-	-
 Capital investment funds (FCPR (French venture capital funds), FCPI (French innovation funds), FIP (Proximity investment fund)) and FPCI (Fund for Promotion of Industrial Competitiveness) OPCI (real estate collective investment undertakings) and OPPCI (professional real estate collective investment undertakings) 	-	-
- Other UCI units or shares	0.95	0.58
Warrants, certificates of deposit, promissory notes and mortgage notes		
Total	98.04	59.64

Portfolio breakdown by Country

	% net assets	% Total assets
Eligible financial securities and money market instruments entered for trading on a regulated market within the meaning of Article L422-1		
Capital securities issued by joint stock companies		
Debt instruments, excluding commercial papers and certificates of deposit		
- Germany	3.02	1.84
- Spain	3.07	1.87
- United States of America	3.71	2.26
- Finland	1.00	0.61
- France	11.67	7.10
- Italy	1.74	1.06
- Luxembourg (Grand Duchy)	1.96	1.19
- Netherlands	3.85	2.34
- Portugal	1.03	0.63
- United Kingdom	4.58	2.79
- Sweden	1.22	0.74
another regulated market, operating regularly, recognised and open to the public, whose registered office is situated in a Member State of the European Union or in another State that is party to the agreement on the European Economic Area Capital securities issued by joint stock companies		
Debt instruments, excluding commercial papers and certificates of deposit		
Eligible financial securities and money market instruments admitted for official trading on a stock exchange of a third country or on another recognised, regulated market of a third country that operates regularly and is open to the public, unless this stock exchange or market is included in a list drawn up by the French Financial Markets Authority or unless the choice of this stock exchange or market is legally specified or specified by the regulations or the articles of association of the undertaking for collective investment in transferable securities		
Capital securities issued by joint stock companies		
Debt instruments, excluding commercial papers and certificates of deposit		
Newly issued financial securities listed in Section 4 of I of Article R214-11/Section 4 of I of Article R214-32-18		
Capital securities issued by joint stock companies		
Debt instruments, excluding commercial papers and certificates of deposit		
- Argentina	0.82	0.50
- Austria	0.85	0.51
- Cayman Islands	0.64	0.39
- Canada	2.87	1.74
- United States of America	42.42	25.81
- France	1.44	0.88
- India	3.17	1.93

Portfolio breakdown by Country

	% net assets	% Total assets
- Ireland	1.67	1.02
- Luxembourg (Grand Duchy)	3.88	2.36
- Mauritius	0.89	0.54
- Netherlands	1.60	0.98
Other assets: the assets listed in II of Article R214-11 of the Monetary and Financial Code or listed in I and II of Article R214-32-19		
UCI units or shares		
- General professional investment funds		
- Specialised professional investment funds		
 Capital investment funds (FCPR (French venture capital funds), FCPI (French innovation funds), FIP (Proximity investment fund)) and FPCI (Fund for Promotion of Industrial Competitiveness) OPCI (real estate collective investment undertakings) and OPPCI (professional real estate collective investment undertakings) 		
- Other UCI units or shares		
- France	0.95	0.58
Warrants, certificates of deposit, promissory notes and mortgage notes		
Total	98.04	59.64

Changes in the composition of the securities portfolio

	Acquisitions	Sales
Eligible financial securities and money market instruments entered for trading on a regulated market within the meaning of Article L422-1		
Capital securities issued by joint stock companies	-	-
Debt instruments, excluding commercial papers and certificates of deposit	2,768,853.69	2,100,653.81
Eligible financial securities and money market instruments entered for trading on another regulated market, operating regularly, recognised and open to the public, whose registered office is situated in a Member State of the European Union or in another State that is party to the agreement on the European Economic Area		
Capital securities issued by joint stock companies	-	-
Debt instruments, excluding commercial papers and certificates of deposit	-	-
Eligible financial securities and money market instruments admitted for official trading on a stock exchange of a third country or on another recognised, regulated market of a third country that operates regularly and is open to the public, unless this stock exchange or market is included in a list drawn up by the French Financial Markets Authority or unless the choice of this stock exchange or market is legally specified or specified by the regulations or the articles of association of the undertaking for collective investment in transferable securities		
Capital securities issued by joint stock companies	-	-
Debt instruments, excluding commercial papers and certificates of deposit	-	-
Newly issued financial securities listed in Section 4 of I of Article R214-11/Section 4 of I of Article R214-32-18		
Capital securities issued by joint stock companies	-	-
Debt instruments, excluding commercial papers and certificates of deposit	2,639,856.56	1,360,790.49
Other assets: the assets listed in II of Article R214-11 of the Monetary and Financial Code or listed in I and II of Article R214-32-19		
UCI units or shares		
- General professional investment funds	-	-
- Specialised professional investment funds	-	-
 Capital investment funds (FCPR (French venture capital funds), FCPI (French innovation funds), FIP (Proximity investment fund)) and FPCI (Fund for Promotion of Industrial Competitiveness) OPCI (real estate collective investment undertakings) and OPPCI (professional real estate collective investment undertakings) 	-	-
- Other UCI units or shares	2,965,975.72	2,770,071.06
Total operations	8,374,685.97	6,231,515.36

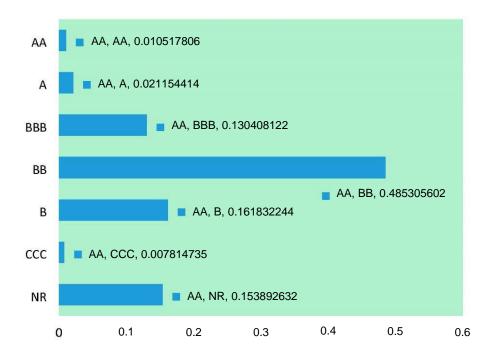
Net asset value, number of shares and dividends

ISIN code	Class type	Type Share	Share net asset	Number of securities	Net asset value of the share	Share currency
FR0014008UJ6	Class I Cap. 13C	С	1,472,742.37	1,376.463	1,069.94	EUR
FR0014008UN8	Class R Cap. 44C	С	1,000,392.18	9,440.912	105.96	EUR
FR0014008UP3	Class S Cap. 27C	С	18,141,326.87	17,000.000	1,067.13	EUR
FR001400IH07	Class C Cap. 1C	С	327,389.85	312.000	1,049.32	EUR

This interim report has not been certified by the UCI's statutory auditor

ANNEX

Breakdown by issuer rating as % of assets



Performance

Performance semi-annual	La Francaise Credit Innovation - S EUR units	La Francaise Credit Innovation - Units R C EUR	La Française Credit Innovation - I C EUR units	La Francaise Credit Innovation - CM C share units EUR
Fund	5.90%	5.45%	5.77%	4.93%
Index	6.03%	6.03%	6.03%	-

Annual performance Fund	La Francaise Credit Innovation - S EUR units 9.36%	La Francaise Credit Innovation - R C EUR units 8.45%	La Française Credit Innovation - I (EUR units 9.33%	La Francaise Credit Innovation C - CM C EUR share units 4.93%
Index	8.81%	8.81%	8.81%	-

Index: ICE BofA BB Global High Yield Index Total return hedged in EUR

Voting rights

holds more than 2% of shares no

Main operations

Type of			Туре			Curre
transaction	ISIN	Name of the instrument	of instrument	Quantity	Amount	ncy
		La Française Trésorerie ISR - I				
Purchase	FR0010609115	units	Fund	5.3	-575,257.71	EUR
		La Française Trésorerie ISR - I				
Purchase	FR0010609115	units	Fund	4.5	-496,182.87	EUR
Purchase	FR001400MLX3	Iliad Sa 5.38% 15/02/2029	Bond	3	-308,679.25	EUR
		La Française Trésorerie ISR - I				
Purchase	FR0010609115	units	Fund	2.5	-275,385.05	EUR
		United Rentals North America Inc				
Purchase	US911365BQ63	6.00% 15/12/2029	Bond	250	-228,856.59	EUR
		La Française Trésorerie ISR - I				
Sale	FR0010609115	units	Fund	-5.5	597,406.09	EUR
		La Française Trésorerie ISR - I				
Sale	FR0010609115	units	Fund	-3	331,590.93	EUR
		La Française Trésorerie ISR - I				
Sale	FR0010609115	units	Fund	-2.5	273,107.67	EUR
		Iliad Holding Sas 5.63%				
Sale	XS2397781944	15/10/2028	Bond	-250	253,572.19	EUR
		India Toll Roads 5.500%		_		
Sale	XS2301399544	19/08/2024	Bond	-250	225,717.17	EUR



Semi-annual report as at 29 December

Legal form: SICAV

Management company: LA FRANCAISE ASSET MANAGEMENT

128 boulevard Raspail, 75006 Paris, France

Custodian: BNP PARIBAS SA

Statutory auditor: Deloitte & Associés

Contents

Statement of assets	3
Portfolio breakdown by Currency	4
Portfolio breakdown by Economic Sector	5
Portfolio breakdown by Country	6
Changes in the composition of the securities portfolio	8
Net asset value, number of shares and dividends	9
Annex	10

Statement of assets

	Net asset value (EUR k)
Eligible financial securities detailed in Section 1 of I in Article L214-20/Section 1 of I in Article L214-24-55	
Capital securities issued by joint stock companies	-
Debt instruments, excluding commercial papers and certificates of deposit	18,840.14
Bank assets	343.44
Other assets held by the UCI	
Deposits	-
UCI units or shares	1,975.00
Temporary securities transactions	-
Financial futures	-
Other financial instruments	-
Receivables	11,381.71
- Forward exchange transactions	11,304.43
- Other	77.28
Total assets held by the UCI	32,540.29
Liabilities	
Financial instruments	-
- Sales of financial instruments	-
- Temporary securities transactions	-
Financial futures	-
Payables	-11,320.64
- Forward exchange transactions	-11,279.41
- Other	-41.24
Financial accounts	-
Net asset value	21,219.64

Portfolio breakdown by Currency

	% net assets	% Total assets
Eligible financial securities and money market instruments entered for trading on a regulated market within the meaning of Article L422-1		
Capital securities issued by joint stock companies		
Debt instruments, excluding commercial papers and certificates of deposit		
EUR	35.63	23.24
GBP	5.69	3.71
Eligible financial securities and money market instruments entered for trading on another regulated market, operating regularly, recognised and open to the public, whose registered office is situated in a Member State of the European Union or in another State that is party to the agreement on the European Economic Area		
Capital securities issued by joint stock companies		
Debt instruments, excluding commercial papers and certificates of deposit		
Eligible financial securities and money market instruments admitted for official trading on a stock exchange of a third country or on another recognised, regulated market of a third country that operates regularly and is open to the public, unless this stock exchange or market is included in a list drawn up by the French Financial Markets Authority or unless the choice of this stock exchange or market is legally specified or specified by the regulations or the articles of association of the undertaking for collective investment in transferable securities		
Capital securities issued by joint stock companies		
Debt instruments, excluding commercial papers and certificates of deposit		
Newly issued financial securities listed in Section 4 of I of Article R214-11/Section 4 of I of Article R214-32-18		
Capital securities issued by joint stock companies		
Debt instruments, excluding commercial papers and certificates of deposit		
USD	47.46	30.95
Other assets: the assets listed in II of Article R214-11 of the Monetary and Financial Code or listed in I and II of Article R214-32-19		
UCI units or shares		
- General professional investment funds		
- Specialised professional investment funds		
 Capital investment funds (FCPR (French venture capital funds), FCPI (French innovation funds), FIP (Proximity investment fund)) and FPCI (Fund for Promotion of Industrial Competitiveness) OPCI (real estate collective investment undertakings) and OPPCI (professional real estate collective investment undertakings) 		
- Other UCI units or shares		
EUR	9.31	6.07
Warrants, certificates of deposit, promissory notes and mortgage notes		
Total	98.09	63.97

Portfolio breakdown by Economic Sector

	% net assets	% Total assets
Eligible financial securities and money market instruments entered for trading on a regulated market within the meaning of Article L422-1		
Capital securities issued by joint stock companies		
Debt instruments, excluding commercial papers and certificates of deposit		
- Other credit agencies	0.95	0.62
- Banks and insurance	40.37	26.33
Eligible financial securities and money market instruments entered for trading on another regulated market, operating regularly, recognised and open to the public, whose registered office is situated in a Member State of the European Union or in another State that is party to the agreement on the European Economic Area		
Capital securities issued by joint stock companies		
Debt instruments, excluding commercial papers and certificates of deposit		
Eligible financial securities and money market instruments admitted for official trading on a stock exchange of a third country or on another recognised, regulated market of a third country that operates regularly and is open to the public, unless this stock exchange or market is included in a list drawn up by the French Financial Markets Authority or unless the choice of this stock exchange or market is legally specified or specified by the regulations or the articles of association of the undertaking for collective investment in transferable securities		
Capital securities issued by joint stock companies		
Debt instruments, excluding commercial papers and certificates of deposit		
Newly issued financial securities listed in Section 4 of I of Article R214-11/Section 4 of I of Article R214-32-18		
Capital securities issued by joint stock companies		
Debt instruments, excluding commercial papers and certificates of deposit		
- Banks and insurance	47.46	30.95
Other assets: the assets listed in II of Article R214-11 of the Monetary and Financial Code or listed in I and II of Article R214-32-19		
UCI units or shares		
- General professional investment funds	-	-
- Specialised professional investment funds	-	-
 Capital investment funds (FCPR (French venture capital funds), FCPI (French innovation funds), FIP (Proximity investment fund)) and FPCI (Fund for Promotion of Industrial Competitiveness) OPCI (real estate collective investment undertakings) and OPPCI (professional real estate collective investment undertakings) 	-	-
- Other UCI units or shares	9.31	6.07
Warrants, certificates of deposit, promissory notes and mortgage notes		
Total	98.09	63.97

Portfolio breakdown by Country

	% net assets	% Total assets
Eligible financial securities and money market instruments entered for trading on a regulated market within the meaning of Article L422-1		
Capital securities issued by joint stock companies		
Debt instruments, excluding commercial papers and certificates of deposit		
- Austria	2.64	1.72
- Belgium	3.82	2.49
- Denmark	3.64	2.38
- Spain	8.67	5.65
- France	1.01	0.66
- Ireland	6.69	4.36
- Italy	2.91	1.90
- Netherlands	6.25	4.07
- United Kingdom	5.69	3.71
Eligible financial securities and money market instruments entered for trading on another regulated market, operating regularly, recognised and open to the public, whose registered office is situated in a Member State of the European Union or in another State that is party to the agreement on the European Economic Area		
Capital securities issued by joint stock companies		
Debt instruments, excluding commercial papers and certificates of deposit		
Eligible financial securities and money market instruments admitted for official trading on a stock exchange of a third country or on another recognised, regulated market of a third country that operates regularly and is open to the public, unless this stock exchange or market is included in a list drawn up by the French Financial Markets Authority or unless the choice of this stock exchange or market is legally specified or specified by the regulations or the articles of association of the undertaking for collective investment in transferable securities		
Capital securities issued by joint stock companies		
Debt instruments, excluding commercial papers and certificates of deposit		
Newly issued financial securities listed in Section 4 of I of Article R214-11/Section 4 of I of Article R214-32-18		
Capital securities issued by joint stock companies		
Debt instruments, excluding commercial papers and certificates of deposit		
- Australia	3.32	2.17
- Canada	4.17	2.72
- Spain	3.64	2.37
- Finland	1.73	1.13
- France	10.30	6.72
- Netherlands	3.43	2.24
- United Kingdom	14.03	9.15
- Sweden	1.68	1.10
- Switzerland	5.16	3.36

Portfolio breakdown by Country

	% net assets	% Total assets
Other assets: the assets listed in II of Article R214-11 of the Monetary and Financial Code or listed in I and II of Article R214-32-19		
UCI units or shares		
- General professional investment funds		
- Specialised professional investment funds		
 Capital investment funds (FCPR (French venture capital funds), FCPI (French innovation funds), FIP (Proximity investment fund)) and FPCI (Fund for Promotion of Industrial Competitiveness) OPCI (real estate collective investment undertakings) and OPPCI (professional real estate collective investment undertakings) 		
- Other UCI units or shares		
- France	9.31	6.07
Warrants, certificates of deposit, promissory notes and mortgage notes		
Total	98.09	63.97

Changes in the composition of the securities portfolio

	Acquisitions	Sales
Eligible financial securities and money market instruments entered for trading on a regulated market within the meaning of Article L422-1		
Capital securities issued by joint stock companies	-	-
Debt instruments, excluding commercial papers and certificates of deposit	1,394,080.78	2,976,725.80
Eligible financial securities and money market instruments entered for trading on another regulated market, operating regularly, recognised and open to the public, whose registered office is situated in a Member State of the European Union or in another State that is party to the agreement on the European Economic Area		
Capital securities issued by joint stock companies	-	-
Debt instruments, excluding commercial papers and certificates of deposit	-	-
Eligible financial securities and money market instruments admitted for official trading on a stock exchange of a third country or on another recognised, regulated market of a third country that operates regularly and is open to the public, unless this stock exchange or market is included in a list drawn up by the French Financial Markets Authority or unless the choice of this stock exchange or market is legally specified or specified by the regulations or the articles of association of the undertaking for collective investment in transferable securities		
Capital securities issued by joint stock companies	-	-
Debt instruments, excluding commercial papers and certificates of deposit	-	-
Newly issued financial securities listed in Section 4 of I of Article R214-11/Section 4 of I of Article R214-32-18		
Capital securities issued by joint stock companies	-	-
Debt instruments, excluding commercial papers and certificates of deposit	925,578.04	464,322.60
Other assets: the assets listed in II of Article R214-11 of the Monetary and Financial Code or listed in I and II of Article R214-32-19		
UCI units or shares		
- General professional investment funds	-	-
- Specialised professional investment funds	-	-
 Capital investment funds (FCPR (French venture capital funds), FCPI (French innovation funds), FIP (Proximity investment fund)) and FPCI (Fund for Promotion of Industrial Competitiveness) OPCI (real estate collective investment undertakings) and OPPCI (professional real estate collective investment undertakings) 		-
- Other UCI units or shares	4,048,442.25	2,736,500.61
Total operations	6,368,101.07	6,177,549.01

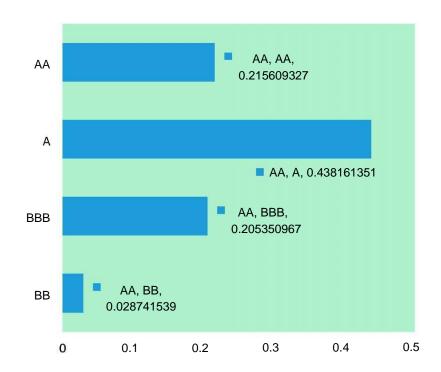
Net asset value, number of shares and dividends

ISIN code	Class type	Share type	Share net asset	Number of securities	Net asset value of the share	Share currency
FR0013175221	1	С	20,378,393.07	15,729.18606	1,295.57	EUR
FR0013251071	RC USD H	С	100.67	1.00000	111.20	USD
FR0013301082	RC EUR	С	841,050.30	7,923.64700	106.14	EUR
FR0013393857	RD USD H	D	100.85	1.00000	111.40	USD

This interim report has not been certified by the UCI's statutory auditor

ANNEX

Breakdown by issuer rating as % of assets



Performance

Half-yearly	La Française Global Coco - I	La Française Global Coco -	La Française Global Coco -	La Française Global Coco
performance	units	R C USD H units	R C EUR units	- R D USD H units
Fund	8.49%	9.57%	8.16%	9.52%
Index	9.78%	10.98%	9.78%	10.98%

Annual performance	La Française Global Coco - I units	La Française Global Coco - R C USD H units	La Française Global Coco - R C EUR units	La Française Global Coco - R D USD H units
Fund	8.21%	10.87%	7.72%	10.99%
Index	4.40%	6.49%	4.40%	6.49%

Index: ICE BofAML Contingent Capital Index Total return hedged in USD

Voting rights

holds shares at a level greater than

2%

no

Main operations

Type of transaction	ISIN	Name of the instrument	Type of instrument	Quantity	Amount	Curre ncy
Durchaga	FB0044001087	La Française Financial Bonds 2027 - S EUR units	Fund	900	900,000	FLID
Purchase Purchase	FR001400I0S7 FR0010609115	La Française Trésorerie ISR - I units	Fund Fund	800 5	-800,000 -547,739.4	EUR EUR
Purchase	AT0000A36XD5	Erste Bank Der Oesterreichischen Sparkassen Ag 8.500% 31/12/2049	Bond	2	-400,000	EUR
Purchase	US05971KAP49	Banco SANTANDER, S.A. 9.63% 31/12/2049	Bond	2	-367,731.56	EUR
Purchase	FR0010609115	La Française Trésorerie ISR - I units	Fund	2.6	-287,600.4	EUR
Sale	FR0010609115	La Française Trésorerie ISR - I units	Fund	-10.5	1,138,340.59	EUR
Sale	FR0010609115	La Française Trésorerie ISR - I units	Fund	-7.6	825,279.59	EUR
Sale	FR0010609115	La Française Trésorerie ISR - I units	Fund	-4.1	448,949.92	EUR
Sale	FR0010609115	La Française Trésorerie ISR - I units	Fund	-3.7	404,412.48	EUR
Sale	XS2131567138	Abn Amro Bank Nv 4.38% 31/12/2049	Bond	-4	370,836.68	EUR

Loans - Borrowings

TRANSPARENCY OF SECURITIES FINANCING OPERATIONS AND RE-USE OF FINANCIAL INSTRUMENTS SFTR REGULATION

In the accounting currency of the UCI

Securities lending	Securities borrowing	Repurchase agreements	Securities repurchas e	TRS
--------------------	-------------------------	-----------------------	------------------------	-----

1. General information

1.1. Amount of securities and commodities loaned (as a % net assets).

-	Loaned assets
18,840,141.47	Assets available to be loaned
0.00%	% of assets loaned

1.2. Amount of assets in each type of securities financing transaction and total return swaps expressed in absolute value (in the currency of the undertaking for collective investment) and in proportion to the assets under management of the organisation of the UCI.

Absolute value			
% of assets under management	0.00%	0.00%	

2. Data on the concentration

(breakdown of collateral and commodity volumes received according to issuer names).

The ten largest collateral issuers for all types of securities financing transactions and total return swaps

				100% of guarantees received in collateral	
				cash	
2.2.	The top ten counterparties for each (name of counterparty and gross vo			nction and total return swaps s	eparately
	Name 1				
	Amount 1	-			
	Name 2				
	Amount 2				
	Name 3				
	Amount 3				
	Name 4				
	Amount 4				
	Name 5				
	Amount 5				
	Name 6				
	Amount 6				
	Name 7				
	Amount 7				
	Name 8				
	Amount 8				
	Name 9				
	Amount 9				
3 Aggregated transaction of according to the following 3.1.	Type and quality of the collateral	ng transaction and tot	al return swap	contracts separately broken do	wn
	Type Shares				
	bonds	-			
	UCI				
	NDS				
	Cash			0.00	
	Rating or literary		I	5.00	
3.2.	Collateral maturity				
	Less than 1 day				
	1 day to 1 week				
	1 week to 1 month				
	1 to 3 month(s)				
	3 months to 1 year				
	-				

2.1.

		ı	ı		I	I I
	more than 1 year					
	open			X		
3.3.	Collateral currency					
	Currency 1			EUR		
	Currency 2					
	Currency 3					
3.4.	Maturity of securities financing tran	sactions and total retu	ırn swaps			
	Less than 1 day					
	1 day to 1 week					
	1 week to 1 month					
	1 to 3 month(s)					
	3 months to 1 year					
	more than 1 year					
	open	-		0.00		
	-1					
3.5.	Countries where the counterparties	are established	ı		1	Г
	Country 1			France		
	Country 2					
	Country X					
3.6.	Regulation and compensation					
	Tripartite					
	Main counterparty					
	Bilateral	·		0.00		
4. Collateral reuse data (col	lateral)					
	Maximum authorised (%)			100%		
	Actual amount			0%		
	Income on cash collateral	Eonia		-		
5. Retention of collateral rec swaps	ceived by the undertaking for collecti	ive investment as part	of the securitie	s financing transac	ctions and to	tal return
	Number of custodians			1		
	Custodian 1		BPS	S PARIS		
6. Retention of collateral proreturn swaps	ovided by the undertaking for collect	ive investment as part	of the securitie	es financing transa	ctions and to	otal
	Separate accounts (%)	100		100		
	Grouped accounts (%)					
	Other accounts (%)			_		
ļ	C (, c)				l	
7. Income and cost data for 7.1. Income	each type of securities financing tra	nsaction and total retu	rn swap			
	UCI (absolute value)					
	UCI (% of total income)	100		100		
	Manager (absolute value)			-		
	Manager (% of total income)					
	Third party (absolute value)			-		
	Third party (% of total income)			-		
					1	

7.2. Costs

UCI (absolute value)			
UCI (% of total income)			
Manager (absolute value)		-	
Manager (% of total income)		_	
Third party (absolute value)		-	
Third party (% of total income)		-	



Semi-annual report as at 29 December 2023

Legal form: SICAV

Management company: LA FRANCAISE ASSET MANAGEMENT

128 boulevard Raspail, 75006 Paris,

France

Custodian: BNP PARIBAS SA

Statutory auditor: Deloitte & Associés

LA FRANCAISE OBLIGATIONS CARBON IMPACT

Contents

Statement of assets	3
Portfolio breakdown by Currency	4
Portfolio breakdown by Economic Sector	5
Portfolio breakdown by Country	7
Fransactions affecting the securities portfolio breakdown	9
Asset value, number of shares and dividends	10
Annex	11

Statement of assets

	Net asset value (EUR k)
Eligible financial securities detailed in Section 1 of I in Article L214-20/Section 1 of I in Article L214-255	
Capital securities issued by joint stock companies	-
Debt instruments, excluding commercial papers and certificates of deposit	100,379.97
Bank assets	2,773.15
Other assets held by the UCI	
Deposits	-
Units or shares of UCIs	2,481.63
Temporary securities transactions	1,581.31
Financial futures	-
Other financial instruments	-
Receivables	435.26
- Forward exchange transactions	-
- Other	435.26
Total assets held by the UCI	107,651.32
Liabilities	
Financial instruments	-1,333.16
- Sales of financial instruments	-
- Temporary securities transactions	-1,333.16
Financial futures	-0.00
Payables	-321.04
- Forward exchange transactions	-
- Other	-321.04
Financial accounts	-
Net asset value	105,997.11

Portfolio breakdown by Currency

	% net assets	% Total assets
Eligible financial securities and money market instruments entered for trading on a regulated market within the meaning of Article L422-1		
Capital securities issued by joint stock companies		
Debt instruments, excluding commercial papers and certificates of deposit		
EUR	94.07	92.63
Eligible financial securities and money market instruments entered for trading on another regulated market, operating regularly, recognised and open to the public, whose registered office is situated in a Member State of the European Union or in another State that is party to the agreement on the European Economic Area		
Capital securities issued by joint stock companies		
Debt instruments, excluding commercial papers and certificates of deposit		
Eligible financial securities and money market instruments admitted for official trading on a stock exchange of a third country or on another recognised, regulated market of a third country that operates regularly and is open to the public, unless this stock exchange or market is included in a list drawn up by the French Financial Markets Authority or unless the choice of this stock exchange or market is legally specified or specified by the regulations or the articles of association of the undertaking for collective investment in transferable securities		
Capital securities issued by joint stock companies		
Debt instruments, excluding commercial papers and certificates of deposit		
Newly issued financial securities listed in Section 4 of I of Article R214-11/Section 4 of I of Article R214-32-18		
Capital securities issued by joint stock companies		
Debt instruments, excluding commercial papers and certificates of deposit		
EUR	0.63	0.62
Other assets: the assets listed in II of Article R214-11 of the Monetary and Financial Code or listed in I and II of Article R214-32-19		
Units or shares of UCIs		
- General professional investment funds		
- Specialised professional investment funds		
- Capital investment funds (FCPR (French venture capital funds), FCPI (French		
innovation funds), FIP (Proximity investment fund)) and FPCI (Fund for Promotion		
of Industrial Competitiveness)		
- OPCI (real estate collective investment undertakings) and OPPCI (professional real		
estate collective investment undertakings)		
- Other UCI units or shares		
EUR	2.34	2.31
Warrants, certificates of deposit, promissory notes and mortgage notes		
Total	97.04	95.55

Portfolio breakdown by Economic Sector

	% net assets	% Total assets
Eligible financial securities and money market instruments entered for trading on a regulated market within the meaning of Article L422-1		
Capital securities issued by joint stock companies		
Debt instruments, excluding commercial papers and certificates of deposit		
- Insurance	4.54	4.47
- Audiovisual	0.18	0.18
- Other credit agencies	0.73	0.72
- Banks and insurance	42.82	42.16
- Consumer goods	4.71	4.63
- Offices	0.88	0.87
- Construction and construction materials	0.57	0.56
- Distribution - Commerce	2.10	2.07
- Energy distribution	7.26	7.15
- Electrical - Electronics	1.48	1.46
- Hospitality - Leisure	0.19	0.18
- Real estate and housing	2.06	2.03
- Packaging and paper industry	1.46	1.44
- Internet	1.08	1.07
- Machines and vehicles	5.01	4.93
- Software, computers	0.54	0.53
- Chemical products	0.91	0.90
- Pharmaceutical products	5.57	5.49
- Advertising - Communications	0.91	0.89
- Miscellaneous services	3.67	3.62
- Telecommunications	3.86	3.80
- Transport and transport equipment	2.59	2.55
- Miscellaneous industrial securities	0.94	0.93
Eligible financial securities and money market instruments entered for trading on another regulated market, operating regularly, recognised and open to the public, whose registered office is situated in a Member State of the European Union or in another State that is party to the agreement on the European Economic Area		
Capital securities issued by joint stock companies		
Debt instruments, excluding commercial papers and certificates of deposit		
Eligible financial securities and money market instruments admitted for official trading on a stock exchange of a third country or on another recognised, regulated market of a third country that operates regularly and is open to the public, unless this stock exchange or market is included in a list drawn up by the French Financial Markets Authority or unless the choice of this stock exchange or market is legally specified or specified by the regulations or the articles of association of the undertaking for collective investment in transferable securities		

Portfolio breakdown by Economic Sector

	% net assets	% Total assets
Capital securities issued by joint stock companies		
Debt instruments, excluding commercial papers and certificates of deposit		
Newly issued financial securities listed in Section 4 of I of Article R214-11/Section 4 of I of Article R214-32-18		
Capital securities issued by joint stock companies		
Debt instruments, excluding commercial papers and certificates of deposit		
- Banks and insurance	0.63	0.62
Other assets: the assets listed in II of Article R214-11 of the Monetary and Financial Code or listed in I and II of Article R214-32-19		
Units or shares of UCIs		
- General professional investment funds	-	-
- Specialised professional investment funds	-	-
 Capital investment funds (FCPR (French venture capital funds), FCPI (French innovation funds), FIP (Proximity investment fund)) and FPCI (Fund for Promotion of Industrial Competitiveness) 	-	-
OPCI (real estate collective investment undertakings) and OPPCI (professional real estate collective investment undertakings)	-	-
- Other UCI units or shares	2.34	2.31
Warrants, certificates of deposit, promissory notes and mortgage notes		
Total	97.04	95.55

Portfolio breakdown by Country

	% net assets	% Total assets
Eligible financial securities and money market instruments entered for trading on a regulated market within the meaning of Article L422-1		
Capital securities issued by joint stock companies		
Debt instruments, excluding commercial papers and certificates of deposit		
- Germany	1.90	1.87
- Austria	0.46	0.45
- Belgium	1.72	1.69
- Canada	0.89	0.88
- Denmark	1.01	0.99
- Spain	9.72	9.57
- United States of America	11.65	11.48
- Finland	1.86	1.83
- France	29.64	29.19
- Ireland	2.31	2.28
- Iceland	0.52	0.51
- Italy	5.42	5.34
- Luxembourg (Grand Duchy)	3.15	3.10
- Norway	0.43	0.42
- Netherlands	14.85	14.62
- Portugal	0.66	0.65
- United Kingdom	5.44	5.36
- Sweden	2.44	2.40
Eligible financial securities and money market instruments entered for trading on another regulated market, operating regularly, recognised and open to the public, whose registered office is situated in a Member State of the European Union or in another State that is party to the agreement on the European Economic Area		
Capital securities issued by joint stock companies		
Debt instruments, excluding commercial papers and certificates of deposit		
Eligible financial securities and money market instruments admitted for official trading on a stock exchange of a third country or on another recognised, regulated market of a third country that operates regularly and is open to the public, unless this stock exchange or market is included in a list drawn up by the French Financial Markets Authority or unless the choice of this stock exchange or market is legally specified or specified by the regulations or the articles of association of the undertaking for collective investment in transferable securities		
Capital securities issued by joint stock companies		
Debt instruments, excluding commercial papers and certificates of deposit		
Newly issued financial securities listed in Section 4 of I of Article R214-11/Section 4 of I of Article R214-32-18		
Capital securities issued by joint stock companies		
Debt instruments, excluding commercial papers and certificates of deposit		

Portfolio breakdown by Country

	% net assets	% Total assets
- Spain	0.63	0.62
Other assets: the assets listed in II of Article R214-11 of the Monetary and Financial Code or listed in I and II of Article R214-32-19		
Units or shares of UCIs		
- General professional investment funds		
- Specialised professional investment funds		
- Capital investment funds (FCPR (French venture capital funds), FCPI (French		
innovation funds), FIP (Proximity investment fund)) and FPCI (Fund for Promotion of		
Industrial Competitiveness)		
- OPCI (real estate collective investment undertakings) and OPPCI (professional real		
estate collective investment undertakings)		
- Other UCI units or shares		
- France	2.34	2.31
Warrants, certificates of deposit, promissory notes and mortgage notes		
Total	97.04	95.55

Changes in the composition of the securities portfolio

	Acquisitions	Sales
Eligible financial securities and money market instruments entered for trading on a regulated market within the meaning of Article L422-1		
Capital securities issued by joint stock companies	-	-
Debt instruments, excluding commercial papers and certificates of deposit	5,437,372.50	15,970,963.49
Eligible financial securities and money market instruments entered for trading on another regulated market, operating regularly, recognised and open to the public, whose registered office is situated in a Member State of the European Union or in another State that is party to the agreement on the European Economic Area		
Capital securities issued by joint stock companies	-	-
Debt instruments, excluding commercial papers and certificates of deposit	-	-
Eligible financial securities and money market instruments admitted for official trading on a stock exchange of a third country or on another recognised, regulated market of a third country that operates regularly and is open to the public, unless this stock exchange or market is included in a list drawn up by the French Financial Markets Authority or unless the choice of this stock exchange or market is legally specified or specified by the regulations or the articles of association of the undertaking for collective investment in transferable securities		
Capital securities issued by joint stock companies	-	-
Debt instruments, excluding commercial papers and certificates of deposit	-	-
Newly issued financial securities listed in Section 4 of I of Article R214-11/Section 4 of I of Article R214-32-18		
Capital securities issued by joint stock companies	-	-
Debt instruments, excluding commercial papers and certificates of deposit	608,899.92	-
Other assets: the assets listed in II of Article R214-11 of the Monetary and Financial Code or listed in I and II of Article R214-32-19		
Units or shares of UCIs		
- General professional investment funds	-	-
- Specialised professional investment funds	-	-
 Capital investment funds (FCPR (French venture capital funds), FCPI (French innovation funds), FIP (Proximity investment fund)) and FPCI (Fund for Promotion of Industrial Competitiveness) OPCI (real estate collective investment undertakings) and OPPCI (professional real estate collective investment undertakings) 	-	-
- Other UCI units or shares	2,300,000.00	-
Total operations	8,346,272.42	15,970,963.49

Net asset value, number of shares and dividends

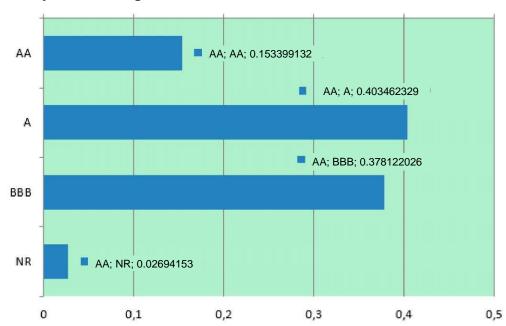
ISIN code	Class type	Share type	Share net asset	Number of securities	Net asset value of the share	Share currency
FR0010905281	D	D	6,239,446.86	388,888.87671	16.04	EUR
FR0010915314	С	С	70,031,092.85	2,780,683.71647	25.18	EUR
FR0010934257	1	С	17,678,731.40	14,848.62814	1,190.59	EUR
FR0010955476	S	С	11,677,095.04	1,250.07055	9,341.14	EUR
FR0014003O01	Т	С	370,748.09	3,935.70966	94.20	EUR

Date of dividend payment	ISIN code	Class type	Share type	Unit net amount	Unit tax credit	Unit gross amount
16/10/23	FR0010905281	D	D	0.11	-	0.11

This interim report has not been certified by the UCI's statutory auditor

ANNEX

Breakdown by issuer rating as % of assets



Performance

Half-yearly performance	La	La	La	La	La
	Française	Française	Française	Française	Française
	Obligations	Obligations	Obligations	Obligations	Obligation
	Carbon	Carbon	Carbon	Carbon	s Carbon
	Impact - C	Impact - D	Impact - I	Impact - S	Impact - T
	units	units	units	units	units
Fund	5.84%	5.80%	6.04%	6.12%	6.05%
Index	5.87%	5.87%	5.87%	5.87%	5.87%
	La	La	La	La	La
	Française	Française	Française	Française	Française
	Obligations	Obligations	Obligations	Obligations	Obligation
Annual performance	Carbon	Carbon	Carbon	Carbon	s Carbon
	Impact - C	Impact - D	Impact - I	Impact - S	Impact - T
	units	units	units	units	units
Annual performance	Impact - C	Impact - D	Carbon Impact - I	Carbon Impact - S	s Carbon Impact - T

Index: La Française Obligations Europe index

Voting rights

holds shares at a level greater than 2% No

Main operations

Type of			Type of			Curre
transaction	ISIN	Name of instrument	instrument	Quantity	Amount	ncy
		La Française Financial Bonds 2027 - S				
Purchase	FR001400I0S7	EUR units	Fund	2300	-2,300,000	EUR
Purchase	FR001400D7M0	Ald International 4.75% 13/10/2025	Bond	12	- 1,251,747.94	EUR
		Terna Rete Elettrica Nazionale 3.63%				
Purchase	XS2607193435	21/04/2029	Bond	900	-895,319.37	EUR
Purchase	FR0014005V34	Bpce Sa 1.500% 13/01/2042	Bond	4	-701,954.63	EUR
		Iberdrola Finanzas, S.A.U. 3.13%				
Purchase	XS2558916693	22/11/2028	Bond	6	-603,726.08	EUR
Sale	FR0014009EH2	L'Oreal Sa EUR003M +70 bp 29/03/2024	Bond	-12	1,210,785.33	EUR
Sale	XS2243983520	Ald International 0.38% 19/10/2023	Bond	-10	999,318.77	EUR
		Terna Rete Elettrica Nazionale 1.00%				
Sale	XS1858912915	23/07/2023	Bond	-975	980,902.75	EUR
		Ubs Group Funding Switze 0.25%				
Sale	CH0520042489	29/01/2026	Bond	-1,000	940,522.88	EUR
Sale	XS2029574634	Ald International 0.375% 18/07/2023	Bond	-9	900,396.37	EUR

Dividends paid

ISIN Name of instrument Date Dividend currency

Dividend amount

La Française Obligations Carbon Impact -

FR0010905281 D units 16/10/2023 0.11 EUR

Loans-Borrowing:

TRANSPARENCY OF SECURITIES FINANCING OPERATIONS AND RE-USE OF FINANCIAL INSTRUMENTS SFTR REGULATION

In the accounting currency of the UCI

Securities	ecuritie s Repurcha: orrowin agreemen g		TRS
------------	--	--	-----

1. General information

1.1. Amount of securities and commodities loaned (as a % net assets).

-	Loaned assets
100,379,970.57	Assets available to be loaned
0.00%	% of loaned assets

1.2. Amount of assets in each type of securities financing transaction and total return swaps expressed in absolute value (in the currency of the undertaking for collective investment) and in proportion to the assets under management of the organisation of the UCI.

Absolute value	182,010.78	1,322,002.44	
% of assets under management	0.17%	1.25%	

2. Data on the concentration

2.1. The ten largest collateral issuers for all types of securities financing transactions and total return swaps (breakdown of collateral and commodity volumes received according to issuer names).

		100% of guarantees received in collateral cash	
_			
_			

2.2. The top ten counterparties for each type of securities financing transaction and total return swaps separately (name of counterparty and gross volume of outstanding transactions).

Name 1	Morgan Stanley Europe SE	BNP Paribas France	
Amount 1	182,010.78	711,207.50	
Name 2		CM-CIC	
Amount 2		610,794.94	
Name 3			
Amount 3			
Name 4			

Amount 4			
Name 5			
Amount 5			
Name 6			
Amount 6			
Name 7			
Amount 7			
Name 8			
Amount 8			
Name 9			
Amount 9			

3 Aggregated transaction data for each type of securities financing transaction and total return swap contracts separately broken down according to the following categories

3.1.	Type and quality of the collateral		1		
	Туре				
	Shares				
•	bonds				
	UCI				
	NDS				
	Cash	182,010.78		1,322,002.44	
	Rating or literary		•		

3.2.	Collateral maturity			
	Less than 1 day			
	1 day to 1 week			
	1 week to 1 month			
	1 to 3 month(s)			
	3 months to 1 year			
	more than 1 year			
	open		х	

3.3.	Collateral currency	
	Currency 1	EUR
	Currency 2	
	Currency 3	

Currency 2
Currency 3

3.4. Maturity of securities financing transactions and total return swaps

Matarity of Scourities infarioning train	Sactions and total retain swa	33		
Less than 1 day				
1 day to 1 week				
1 week to 1 month				
1 to 3 month(s)				
3 months to 1 year				
more than 1 year				
open	182,010.78		1,322,002.44	

3.5. Countries where the counterparties are established

Country 1	Germany	France	
Country 2		Germany	
Country X			

3.6. Regulation and compensation

Triportito	٠.	regulation and compensation			
inpartite		Tripartite			1

Main counterparty			
Bilateral	182,010.78	1,322,002.44	

4. Collateral reuse data

Maximum authorised (%)		100%	
Actual amount		0%	
Income on cash collateral	Eonia	-	

5. Retention of collateral received by the mutual fund as part of the securities financing transactions and total return swaps

Number of custodians	1
Custodian 1	BPSS PARIS

6. Retention of collateral provided by the mutual fund as part of the securities financing transactions and total return swaps

Separate accounts (%)	100	100	
Grouped accounts (%)			
Other accounts (%)		-	

7. Income and cost data for each type of securities financing transaction and total return swap

7.1. Income

UCI (absolute value)	1,473.90	39,883.67	
UCI (% of total income)	100	100	
Manager (absolute value)		-	
Manager (% of total income)		_	
Third party (absolute value)		-	
Third party (% of total income)		-	

7.2. Costs

UCI (absolute value)			
UCI (% of total income)			
Manager (absolute value)		-	
Manager (% of total income)			
Third party (absolute value)		=	
Third party (% of total income)		-	



Semi-annual report as at 29 December 2023

Legal form: SICAV

Management company: LA FRANCAISE ASSET MANAGEMENT

128 boulevard Raspail, 75006 Paris,

France

Custodian: BNP PARIBAS SA

Statutory auditor: Deloitte & Associés

Contents

Statement of assets	. 3
Portfolio breakdown by Currency	. 4
Portfolio breakdown by Economic Sector	. 5
Portfolio breakdown by Country	. 7
Transactions affecting the securities portfolio breakdown	. 9
Asset value, number of shares and dividends	10
Annex	11

Statement of assets

	Net asset value (EUR k)
Eligible financial securities detailed in Section 1 of I in Article L214-20/Section 1 of I in Article L214-24-55	
Capital securities issued by joint stock companies	-
Debt instruments, excluding commercial papers and certificates of deposit	38,474.85
Bank assets	1,318.38
Other assets held by the UCI	
Deposits	-
Units or shares of UCIs	1,264.04
Temporary securities transactions	623.02
Financial futures	-
Other financial instruments	-
Receivables	10,485.12
- Forward exchange transactions	10,036.73
- Other	448.39
Total assets held by the UCI	52,165.41
Liabilities	
Financial instruments	-590.75
- Sales of financial instruments	-
- Temporary securities transactions	-590.75
Financial futures	-
Payables	-10,503.07
- Forward exchange transactions	-10,005.42
- Other	-497.65
Financial accounts	-
Net asset value	41,071.59

Portfolio breakdown by Currency

	% net assets	% Total assets
Eligible financial securities and money market instruments entered for trading on a regulated market within the meaning of Article L422-1		
Capital securities issued by joint stock companies		
Debt instruments, excluding commercial papers and certificates of deposit		
EUR	68.89	54.24
GBP	6.65	5.24
Eligible financial securities and money market instruments entered for trading on another regulated market, operating regularly, recognised and open to the public, whose registered office is situated in a Member State of the European Union or in another State that is party to the agreement on the European Economic Area		
Capital securities issued by joint stock companies		
Debt instruments, excluding commercial papers and certificates of deposit		
Eligible financial securities and money market instruments admitted for official trading on a stock exchange of a third country or on another recognised, regulated market of a third country that operates regularly and is open to the public, unless this stock exchange or market is included in a list drawn up by the French Financial Markets Authority or unless the choice of this stock exchange or market is legally specified or specified by the regulations or the articles of association of the undertaking for collective investment in transferable securities		
Capital securities issued by joint stock companies		
Debt instruments, excluding commercial papers and certificates of deposit		
Newly issued financial securities listed in Section 4 of I of Article R214-11/Section 4 of I of Article R214-32-18		
Capital securities issued by joint stock companies		
Debt instruments, excluding commercial papers and certificates of deposit		
USD	18.13	14.28
Other assets: the assets listed in II of Article R214-11 of the Monetary and Financial Code or listed in I and II of Article R214-32-19		
Units or shares of UCIs		
- General professional investment funds		
- Specialised professional investment funds		
 Capital investment funds (FCPR (French venture capital funds), FCPI (French innovation funds), FIP (Proximity investment fund)) and FPCI (Fund for Promotion of Industrial Competitiveness) OPCI (real estate collective investment undertakings) and OPPCI (professional real estate collective investment undertakings) 		
- Other UCI units or shares		
EUR	3.08	2.42
Warrants, certificates of deposit, promissory notes and mortgage notes		
Total	96.76	76.18

Portfolio breakdown by Economic Sector

	% net assets	% Total assets
Eligible financial securities and money market instruments entered for trading on a regulated market within the meaning of Article L422-1		
Capital securities issued by joint stock companies		
Debt instruments, excluding commercial papers and certificates of deposit		
- Aviation	0.69	0.54
- Agriculture	0.53	0.41
- Audiovisual	1.82	1.43
- Other credit agencies	1.34	1.05
- Banks and insurance	15.06	11.86
- Consumer goods	2.44	1.92
- Wood and raw materials	0.23	0.18
- Construction and construction materials	1.49	1.17
- Distribution - Commerce	3.03	2.39
- Energy distribution	2.65	2.09
- Entertainment	3.66	2.88
- Electrical - Electronics	2.40	1.89
- Holding and financial companies	0.80	0.63
- Real estate and housing	0.42	0.33
- Packaging and paper industry	4.29	3.38
- Internet	1.75	1.38
- Machines and vehicles	7.31	5.75
- Software, computers	0.65	0.51
- Chemical products	4.73	3.72
- Pharmaceutical products	4.65	3.66
- Miscellaneous services	7.42	5.84
- Steel industry, ore and metals	0.23	0.18
- Telecommunications	5.55	4.37
- Textiles and clothing	1.92	1.51
- Transport and transport equipment	0.50	0.39
Eligible financial securities and money market instruments entered for trading on another regulated market, operating regularly, recognised and open to the public, whose registered office is situated in a Member State of the European Union or in another State that is party to the agreement on the European Economic Area		
Capital securities issued by joint stock companies		
Debt instruments, excluding commercial papers and certificates of deposit		
Eligible financial securities and money market instruments admitted for official trading on a stock exchange of a third country or on another recognised, regulated market of a third country that operates regularly and is open to the public, unless this stock exchange or market is included in a list drawn up by the French Financial Markets Authority or unless the choice of this stock exchange or market is specified by		

Portfolio breakdown by Economic Sector

	% net assets	% Total assets
the law or by the regulations or the articles of association of the undertaking for collective investment in transferable securities		
Capital securities issued by joint stock companies		
Debt instruments, excluding commercial papers and certificates of deposit		
Newly issued financial securities listed in Section 4 of I of Article R214-11/Section 4 of I of Article R214-32-18		
Capital securities issued by joint stock companies		
Debt instruments, excluding commercial papers and certificates of deposit		
- Aviation	1.13	0.89
- Audiovisual	2.83	2.23
- Banks and insurance	4.83	3.80
- Consumer goods	0.14	0.11
- Construction and construction materials	0.36	0.29
- Distribution - Commerce	0.66	0.52
- Entertainment	0.95	0.75
- Real estate and housing	1.07	0.84
- Machines and vehicles	0.64	0.50
- Pharmaceutical products	1.44	1.14
- Miscellaneous services	2.55	2.01
- Telecommunications	0.59	0.47
- Transport and transport equipment	0.93	0.73
Other assets: the assets listed in II of Article R214-11 of the Monetary and Financial Code or listed in I and II of Article R214-32-19		
Units or shares of UCIs		
- General professional investment funds	-	-
- Specialised professional investment funds	-	-
 Capital investment funds (FCPR (French venture capital funds), FCPI (French innovation funds), FIP (Proximity investment fund)) and FPCI (Fund for Promotion of Industrial Competitiveness) 	-	-
 OPCI (real estate collective investment undertakings) and OPPCI (professional real estate collective investment undertakings) 	-	-
- Other UCI units or shares	3.08	2.42
Warrants, certificates of deposit, promissory notes and mortgage notes		
Total	96.76	76.18

Portfolio breakdown by Country

	% net assets	% Total assets
Eligible financial securities and money market instruments entered for trading on a regulated market within the meaning of Article L422-1		
Capital securities issued by joint stock companies		
Debt instruments, excluding commercial papers and certificates of deposit		
- Germany	3.33	2.62
- Austria	1.43	1.12
- Belgium	1.30	1.02
- Spain	4.39	3.46
- United States of America	6.41	5.05
- Finland	1.25	0.98
- France	13.57	10.68
- Greece	1.75	1.37
- Ireland	2.40	1.89
- Iceland	0.52	0.41
- Isle of Man	0.51	0.40
- Italy	11.21	8.83
- Luxembourg (Grand Duchy)	5.94	4.67
- Netherlands	10.44	8.22
- Portugal	0.23	0.18
- United Kingdom	8.19	6.45
- Sweden	1.68	1.33
- Czechia (Czech Republic)	1.01	0.80
Eligible financial securities and money market instruments entered for trading on another regulated market, operating regularly, recognised and open to the public, whose registered office is situated in a Member State of the European Union or in another State that is party to the agreement on the European Economic Area		
Capital securities issued by joint stock companies		
Debt instruments, excluding commercial papers and certificates of deposit		
Eligible financial securities and money market instruments admitted for official trading on a stock exchange of a third country or on another recognised, regulated market of a third country that operates regularly and is open to the public, unless this stock exchange or market is included in a list drawn up by the French Financial Markets Authority or unless the choice of this stock exchange or market is legally specified or specified by the regulations or the articles of association of the undertaking for collective investment in transferable securities		
Capital securities issued by joint stock companies		
Debt instruments, excluding commercial papers and certificates of deposit		
Newly issued financial securities listed in Section 4 of I of Article R214-11/Section 4 of I of Article R214-32-18		
Capital securities issued by joint stock companies		
Debt instruments, excluding commercial papers and certificates of deposit		

Portfolio breakdown by Country

	% net assets	% Total assets
- Cayman Islands	0.36	0.29
- Canada	0.88	0.70
- United States of America	9.77	7.69
- France	1.34	1.06
- Jersey	0.46	0.37
- Luxembourg (Grand Duchy)	0.87	0.69
- United Kingdom	2.36	1.86
- Sweden	0.87	0.69
- Switzerland	1.21	0.95
Other assets: the assets listed in II of Article R214-11 of the Monetary and Financial Code or listed in I and II of Article R214-32-19		
Units or shares of UCIs		
- General professional investment funds		
- Specialised professional investment funds		
 Capital investment funds (FCPR (French venture capital funds), FCPI (French innovation funds), FIP (Proximity investment fund)) and FPCI (Fund for Promotion of Industrial Competitiveness) OPCI (real estate collective investment undertakings) and OPPCI (professional real estate collective investment undertakings) 		
- Other UCI units or shares		
- France	3.08	2.42
Warrants, certificates of deposit, promissory notes and mortgage notes		
Total	96.76	76.18

Changes in the composition of the securities portfolio

	Acquisitions	Sales
Eligible financial securities and money market instruments entered for trading on a regulated market within the meaning of Article L422-1		
Capital securities issued by joint stock companies	-	-
Debt instruments, excluding commercial papers and certificates of deposit	19,267,820.59	2,324,314.43
Eligible financial securities and money market instruments entered for trading on another regulated market, operating regularly, recognised and open to the public, whose registered office is situated in a Member State of the European Union or in another State that is party to the agreement on the European Economic Area		
Capital securities issued by joint stock companies	-	-
Debt instruments, excluding commercial papers and certificates of deposit	-	-
Eligible financial securities and money market instruments admitted for official trading on a stock exchange of a third country or on another recognised, regulated market of a third country that operates regularly and is open to the public, unless this stock exchange or market is included in a list drawn up by the French Financial Markets Authority or unless the choice of this stock exchange or market is legally specified or specified by the regulations or the articles of association of the undertaking for collective investment in transferable securities		
Capital securities issued by joint stock companies	-	-
Debt instruments, excluding commercial papers and certificates of deposit	-	152,700.24
Newly issued financial securities listed in Section 4 of I of Article R214-11/Section 4 of I of Article R214-32-18		
Capital securities issued by joint stock companies	-	-
Debt instruments, excluding commercial papers and certificates of deposit	4,991,862.13	154,937.35
Other assets: the assets listed in II of Article R214-11 of the Monetary and Financial Code or listed in I and II of Article R214-32-19		
Units or shares of UCIs		
- General professional investment funds	-	-
- Specialised professional investment funds	-	-
 Capital investment funds (FCPR (French venture capital funds), FCPI (French innovation funds), FIP (Proximity investment fund)) and FPCI (Fund for Promotion of Industrial Competitiveness) OPCI (real estate collective investment undertakings) and OPPCI (professional real estate collective investment undertakings) 	-	-
- Other UCI units or shares	12,037,680.78	10,895,700.07
Total operations	36,297,363.50	13,527,652.09

Net asset value, number of shares and dividends

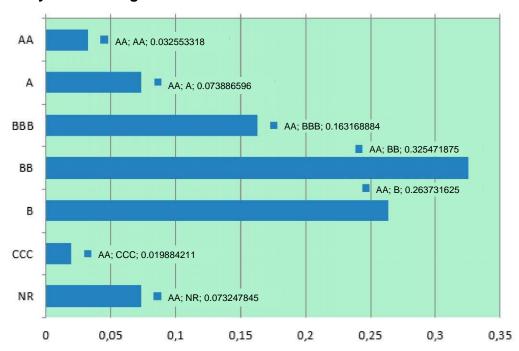
ISIN code	Class type	Share type	Share net asset	Number of securities	Net asset value of the share	Share currency
FR0013439809	S	D	2,757,850.49	2,670.545	1,032.69	EUR
FR0013439817	RC EUR	С	29,235,821.20	264,458.363	110.54	EUR
FR0013439825	RD EUR	D	1,115,605.95	11,115.924	100.36	EUR
FR0013439858	IC EUR	С	6,169,149.12	5,685.580	1,085.05	EUR
FR0013439890	TC EUR	С	1,793,167.35	17,298.387	103.66	EUR

Date of dividend payment	ISIN code	Class type	Share type	Unit net amount	Unit tax credit	Unit gross amount
16/10/23	FR0013439809	S	D	50.00	-	50.00
16/10/23	FR0013439825	RD EUR	D	3.50	-	3.50

This interim report has not been certified by the UCI's statutory auditor

ANNEX

Breakdown by issuer rating as % of assets



Performance

	La Française	La Française	La Française	La Française	La Française
	Rendement	Rendement	Rendement	Rendement	Rendement
Half-yearly	Global 2028 Plus - I	Global 2028 Plus -			
performance	S units	T C EUR units	R C EUR units	C EUR units	R D EUR units
Fund	9.07%	8.89%	8.63%	8.50%	8.63%
Index	4.61%	4.61%	4.61%	5.23%	4.61%

	La Française				
	Rendement	Rendement	Rendement	Rendement	Rendement
Annual	Global 2028 Plus -				
performance	S units	T C EUR units	R C EUR units	C EUR units	R D EUR units
Fund	17.07%	16.63%	16.13%	8.50%	16.13%
Index	7.66%	7.66%	7.66%	5.23%	7.66%

Index: Benchmark LF Rendement Global 2028 Plus

Voting rights

holds more than 2% of shares no

Main operations

Type of			Type of			Curren
transaction	ISIN	Name of instrument	instrument	Quantity	Amount	су
		La Française Trésorerie ISR - I				
Purchase	FR0010609115	units	Fund	8.7	-954,645.61	EUR
		La Française Trésorerie ISR - I				
Purchase	FR0010609115	units	Fund	7.8	-858,606.06	EUR
		La Française Trésorerie ISR - I				
Purchase	FR0010609115	units	Fund	7.8	-856,779.22	EUR
		La Française Trésorerie ISR - I				
Purchase	FR0010609115	units	Fund	5.6	-607,275.87	EUR
		La Française Trésorerie ISR - I				
Purchase	FR0010609115	units	Fund	4.9	-540,233.92	EUR
		La Française Trésorerie ISR - I				
Sale	FR0010609115	units	Fund	-8.3	912,094.05	EUR
		La Française Trésorerie ISR - I				
Sale	FR0010609115	units	Fund	-8.1	891,739.69	EUR
		La Française Trésorerie ISR - I				
Sale	FR0010609115	units	Fund	-6.5	712,603.51	EUR
		La Française Trésorerie ISR - I				
Sale	FR0010609115	units	Fund	-6.4	706,902.85	EUR
		La Française Trésorerie ISR - I				
Sale	FR0010609115	units	Fund	-6.3	694,737.67	EUR

Dividends paid

			Dividend	Dividend
ISIN	Name of instrument	Date	amount	currency
FR0013439809	La Française Rendement Global 2028 Plus - S units	16/10/2023	50	EUR
	La Française Rendement Global 2028 Plus - R D EUR			
FR0013439825	units	16/10/2023	3.5	EUR

	_		
Loans-	.R∧rr	NWIN	~
LUai i 3-	ווטםי	CWIII	ч

TRANSPARENCY OF SECURITIES FINANCING OPERATIONS AND RE-USE OF FINANCIAL INSTRUMENTS SFTR REGULATION

In the accounting currency of the UCI

Securities Secur lending borrow		Securiti es repurch ase	TRS
------------------------------------	--	----------------------------------	-----

1. General information

1.1. Amount of securities and commodities loaned (as a % net assets).

-	Loaned assets
38,474,850.76	Assets available to be loaned
0.00%	% of assets loaned

1.2. Amount of assets in each type of securities financing transaction and total return swaps expressed in absolute value (in the currency of the undertaking for collective investment) and in proportion to the assets under management of the organisation of the UCI.

Absolute value		587,132.40	
% of assets under management	0.00%	1.43%	

2. Data on the concentration

2.1. The ten largest collateral issuers for all types of securities financing transactions and total return swaps (breakdown of collateral and commodity volumes received according to issuer names).

	100% of guarantees received in collateral cash	

2.2. The top ten counterparties for each type of securities financing transaction and total return swaps separately (name of counterparty and gross volume of outstanding transactions).

Name 1		JP Morgan Securities Europe	
Amount 1		378,372.40	
Name 2		CM-CIC	
Amount 2		208,760.00	
Name 3			

Amount 3			
Name 4			
Amount 4			
Name 5			
Amount 5			
Name 6			
Amount 6			
Name 7			
Amount 7			
Name 8			
Amount 8			
Name 9	•		
Amount 9	`		

³ Aggregated transaction data for each type of securities financing transaction and total return swap contracts separately broken down according to the following categories

3.1. Type and quality of the collateral

<u>,, </u>			
Туре			
Shares			
bonds	=		
UCI			
NDS			
Cash		587,132.40	
Rating or literary			

3.2. Collateral maturity

Less than 1 day			
1 day to 1 week			
1 week to 1 month			
1 to 3 month(s)			
3 months to 1 year			
more than 1 year			
open		х	

3.3. Collateral currency

Currency 1	EUR
Currency 2	
Currency 3	

3.4. Maturity of securities financing transactions and total return swaps

Less than 1 day			
1 day to 1 week			
1 week to 1 month			
1 to 3 month(s)			
3 months to 1 year			
more than 1 year			
open	=	587,132.40	

3.5. Countries where the counterparties are established

Country 1		Germany	
Country 2			
Country X			

3.6. Regulation and compensation

Tripartite			
Main counterparty			
Bilateral	-	587,132.40	

4. Collateral reuse data (collateral)

Maximum authorised (%)		100%	
Actual amount		0%	
Income on cash collateral	Eonia	-	

5. Retention of collateral received by the undertaking for collective investment as part of the securities financing transactions and total return swaps

Number of custodians	1
Custodian 1	BPSS PARIS

6. Retention of collateral provided by the undertaking for collective investment as part of the securities financing transactions and total return swaps

Separate accounts (%)	100	100	
Grouped accounts (%)			
Other accounts (%)		-	

7. Income and cost data for each type of securities financing transaction and total return swap

7.1. Income

UCI (absolute value)		410.61	
UCI (% of total income)	100	100	
Manager (absolute value)		-	
Manager (% of total income)		_	
Third party (absolute value)		-	
Third party (% of total income)		-	

7.2. Costs

UCI (absolute value)			
UCI (% of total income)			
Manager (absolute value)		-	
Manager (% of total income)		_	
Third party (absolute value)		-	
Third party (% of total income)		-	



Semi-annual report as at 29 December 2023

Legal form: SICAV

Management company: LA FRANCAISE ASSET MANAGEMENT

128 boulevard Raspail, 75006 Paris, France

Custodian: BNP PARIBAS SA

Statutory auditor: Deloitte & Associés

Contents

Statement of assets	3
Portfolio breakdown by Currency	4
Portfolio breakdown by Economic Sector	5
Portfolio breakdown by Country	7
ransactions affecting the securities portfolio breakdown	9
Asset value, number of shares and dividends	
Asset value, number of snares and dividends	10
Annex	11

Statement of assets

	Net asset value (EUR k)
Eligible financial securities detailed in Section 1 of I in Article L214-20/Section 1 of I in Article L214-24-55	
Capital securities issued by joint stock companies	-
Debt instruments, excluding commercial papers and certificates of deposit	376,193.42
Bank assets	20,261.17
Other assets held by the UCI	
Deposits	-
UCI units or shares	13,616.91
Temporary securities transactions	17,739.47
Financial futures	-
Other financial instruments	-
Receivables	78,048.73
- Forward exchange transactions	76,129.62
- Other	1,919.11
Total assets held by the UCI	505,859.70
Liabilities	
Financial instruments	-11,969.93
- Sales of financial instruments	-
- Temporary securities transactions	-11,969.93
Financial futures	-
Payables	-85,933.77
- Forward exchange transactions	-75,930.76
- Other	-10,003.00
Financial accounts	-
Net asset value	407,956.01

Portfolio breakdown by Currency

	% net assets	% Total assets
Eligible financial securities and money market instruments entered for trading on a regulated market within the meaning of Article L422-1		
Capital securities issued by joint stock companies		
Debt instruments, excluding commercial papers and certificates of deposit		
EUR	73.41	59.20
GBP	5.12	4.13
Eligible financial securities and money market instruments entered for trading on another regulated market, operating regularly, recognised and open to the public, whose registered office is situated in a Member State of the European Union or in another State that is party to the agreement on the European Economic Area		
Capital securities issued by joint stock companies		
Debt instruments, excluding commercial papers and certificates of deposit		
Eligible financial securities and money market instruments admitted for official trading on a stock exchange of a third country or on another recognised, regulated market of a third country that operates regularly and is open to the public, unless this stock exchange or market is included in a list drawn up by the French Financial Markets Authority or unless the choice of this stock exchange or market is legally specified or specified by the regulations or the articles of association of the undertaking for collective investment in transferable securities Capital securities issued by joint stock companies		
Debt instruments, excluding commercial papers and certificates of deposit		
Newly issued financial securities listed in Section 4 of I of Article R214-11/Section 4 of I of Article R214-32-18		
Capital securities issued by joint stock companies		
Debt instruments, excluding commercial papers and certificates of deposit		
EUR	0.01	0.00
USD	13.68	11.03
Other assets: the assets listed in II of Article R214-11 of the Monetary and Financial Code or listed in I and II of Article R214-32-19		
UCI units or shares		
- General professional investment funds		
- Specialised professional investment funds		
- Capital investment funds (FCPR (French venture capital funds), FCPI (French innovation funds),		
FIP (Proximity investment fund)) and FPCI (Fund for Promotion of Industrial Competitiveness)		
- OPCI (real estate collective investment undertakings) and OPPCI (professional real estate		
collective investment undertakings)		
- Other UCI units or shares EUR	3.34	2.69
Warrants, certificates of deposit, promissory notes and mortgage notes		

Portfolio breakdown by Economic Sector

	% net assets	% Total assets
Eligible financial securities and money market instruments entered for trading on a regulated market within the meaning of Article L422-1		
Capital securities issued by joint stock companies		
Debt instruments, excluding commercial papers and certificates of deposit		
- Aviation	0.41	0.33
- Agriculture	0.86	0.69
- Audiovisual	2.66	2.15
- Other credit agencies	2.14	1.73
- Banks and insurance	11.05	8.91
- Consumer goods	3.04	2.45
- Wood and raw materials	0.32	0.26
- Construction and construction materials	1.92	1.55
- Distribution - Commerce	4.27	3.44
- Entertainment	4.36	3.52
- Electrical - Electronics	2.77	2.23
- Holding and financial companies	0.81	0.66
- Real estate and housing	0.74	0.60
- Packaging and paper industry	5.04	4.07
- Internet	2.83	2.28
- Machines and vehicles	7.71	6.22
- Software, computers	0.98	0.79
- Chemical products	4.79	3.86
- Pharmaceutical products	4.91	3.96
- Advertising - Communications	0.45	0.36
- Miscellaneous services	8.37	6.75
- Steel industry, ore and metals	1.17	0.94
- Telecommunications	3.60	2.90
- Textiles and clothing	2.27	1.83
- Transport and transport equipment	1.04	0.84
Eligible financial securities and money market instruments entered for trading on another regulated market, operating regularly, recognised and open to the public, whose registered office is situated in a Member State of the European Union or in another State that is party to the agreement on the European Economic Area		
Capital securities issued by joint stock companies		
Debt instruments, excluding commercial papers and certificates of deposit		
Eligible financial securities and money market instruments admitted for official trading on a stock exchange of a third country or on another recognised, regulated market of a third country that operates regularly and is open to the public, unless this stock exchange or market is included in a list drawn up by the French Financial Markets Authority or unless the choice of this stock exchange or market is specified by		

Portfolio breakdown by Economic Sector

	% net assets	% Total assets
the law or by the regulations or the articles of association of the undertaking for collective investment in transferable securities		_
Capital securities issued by joint stock companies		
Debt instruments, excluding commercial papers and certificates of deposit		
Newly issued financial securities listed in Section 4 of I of Article R214-11/Section 4 of I of Article R214-32-18		
Capital securities issued by joint stock companies		
Debt instruments, excluding commercial papers and certificates of deposit		
- Aviation	0.84	0.68
- Audiovisual	2.96	2.39
- Consumer goods	0.18	0.14
- Construction and construction materials	0.28	0.23
- Distribution - Commerce	0.68	0.55
- Entertainment	0.76	0.62
- Real estate and housing	1.26	1.02
- Machines and vehicles	0.88	0.71
- Chemical products	0.25	0.21
- Pharmaceutical products	1.44	1.16
- Miscellaneous services	2.62	2.11
- Telecommunications	0.81	0.65
- Transport and transport equipment	0.72	0.58
Other assets: the assets listed in II of Article R214-11 of the Monetary and Financial Code or listed in I and II of Article R214-32-19		
UCI units or shares		
- General professional investment funds	-	-
- Specialised professional investment funds	-	-
 Capital investment funds (FCPR (French venture capital funds), FCPI (French innovation funds), FIP (Proximity investment fund)) and FPCI (Fund for Promotion of Industrial Competitiveness) OPCI (real estate collective investment undertakings) and OPPCI (professional real estate collective investment undertakings) 	-	-
- Other UCI units or shares	3.34	2.69
Warrants, certificates of deposit, promissory notes and mortgage notes		
Total	95.55	77.06

Portfolio breakdown by Country

	% net assets	% Total assets
Eligible financial securities and money market instruments entered for trading on a regulated market within the meaning of Article L422-1		
Capital securities issued by joint stock companies		
Debt instruments, excluding commercial papers and certificates of deposit		
- Germany	6.05	4.88
- Austria	1.61	1.30
- Belgium	0.49	0.40
- Spain	4.78	3.86
- United States of America	6.67	5.38
- Finland	1.33	1.07
- France	14.73	11.88
- Greece	2.32	1.87
- Ireland	2.51	2.03
- Iceland	0.46	0.37
- Isle of Man	0.79	0.63
- Italy	10.11	8.15
- Luxembourg (Grand Duchy)	6.40	5.16
- Netherlands	10.15	8.18
- Portugal	0.42	0.34
- United Kingdom	6.95	5.60
- Sweden	1.39	1.12
- Czechia (Czech Republic)	1.34	1.08
Eligible financial securities and money market instruments entered for trading on another regulated market, operating regularly, recognised and open to the public, whose registered office is situated in a Member State of the European Union or in another State that is party to the agreement on the European Economic Area		
Capital securities issued by joint stock companies		
Debt instruments, excluding commercial papers and certificates of deposit		
Eligible financial securities and money market instruments admitted for official trading on a stock exchange of a third country or on another recognised, regulated market of a third country that operates regularly and is open to the public, unless this stock exchange or market is included in a list drawn up by the French Financial Markets Authority or unless the choice of this stock exchange or market is legally specified or specified by the regulations or the articles of association of the undertaking for collective investment in transferable securities		
Capital securities issued by joint stock companies		
Debt instruments, excluding commercial papers and certificates of deposit		
Newly issued financial securities listed in Section 4 of I of Article R214-11/Section 4 of I of Article R214-32-18		
Capital securities issued by joint stock companies		
Debt instruments, excluding commercial papers and certificates of deposit		

Portfolio breakdown by Country

	% net assets	% Total assets
- Cayman Islands	0.28	0.23
- Canada	0.95	0.76
- United States of America	9.85	7.95
- France	0.01	0.00
- Jersey	0.61	0.49
- Luxembourg (Grand Duchy)	1.23	0.99
- United Kingdom	0.76	0.62
listed in I and II of Article R214-32-19 UCI units or shares - General professional investment funds		
- Specialised professional investment funds		
- Capital investment funds (FCPR (French venture capital funds), FCPI (French innovation funds), FIP (Proximity investment fund)) and FPCI (Fund for Promotion of Industrial Competitiveness) - OPCI (real estate collective investment undertakings) and OPPCI (professional real estate collective investment undertakings)		
- Other UCI units or shares		
- France	3.34	2.69
Warrants, certificates of deposit, promissory notes and mortgage notes		
Total	95.55	77.06

Changes in the composition of the securities portfolio

	Acquisitions	Sales
Eligible financial securities and money market instruments entered for trading on a regulated market within the meaning of Article L422-1		
Capital securities issued by joint stock companies	-	-
Debt instruments, excluding commercial papers and certificates of deposit	122,875,308.57	24,129,380.31
Eligible financial securities and money market instruments entered for trading on another regulated market, operating regularly, recognised and open to the public, whose registered office is situated in a Member State of the European Union or in another State that is party to the agreement on the European Economic Area		
Capital securities issued by joint stock companies	-	-
Debt instruments, excluding commercial papers and certificates of deposit	-	-
Eligible financial securities and money market instruments admitted for official trading on a stock exchange of a third country or on another recognised, regulated market of a third country that operates regularly and is open to the public, unless this stock exchange or market is included in a list drawn up by the French Financial Markets Authority or unless the choice of this stock exchange or market is legally specified or specified by the regulations or the articles of association of the undertaking for collective investment in transferable securities		
Capital securities issued by joint stock companies	-	-
Debt instruments, excluding commercial papers and certificates of deposit	-	2,954,139.04
Newly issued financial securities listed in Section 4 of I of Article R214-11/Section 4 of I of Article R214-32-18		
Capital securities issued by joint stock companies	-	-
Debt instruments, excluding commercial papers and certificates of deposit	21,264,382.15	5,831,207.80
Other assets: the assets listed in II of Article R214-11 of the Monetary and Financial Code or listed in I and II of Article R214-32-19		
UCI units or shares		
- General professional investment funds	-	-
- Specialised professional investment funds	-	-
 Capital investment funds (FCPR (French venture capital funds), FCPI (French innovation funds), FIP (Proximity investment fund)) and FPCI (Fund for Promotion of Industrial Competitiveness) OPCI (real estate collective investment undertakings) and OPPCI (professional real estate collective investment undertakings) 	-	-
- Other UCI units or shares	85,534,662.42	82,713,556.50
Total operations	229,674,353.14	115,628,283.65

Net asset value, number of shares and dividends

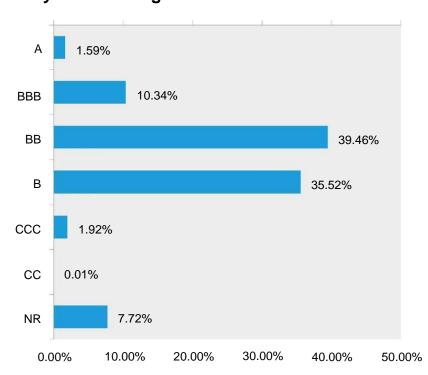
ISIN code	Class type	Share Type	Share net asset	Number of securities	Net asset value of the share	Share currency
FR0013439403	R C EUR	С	305,717,793.51	3,004,961.764	101.73	EUR
FR0013439445	R C CHF H	С	162,299.82	1,400.000	107.77	CHF
FR0013439452	R D EUR	D	29,100,597.84	313,111.480	92.94	EUR
FR0013439460	R D USD H	D	2,886,773.08	35,867.072	88.90	USD
FR0013439478	I C EUR	С	36,449,615.13	35,035.024	1,040.37	EUR
FR0013439486	I C USD H	С	343,418.52	364.082	1,041.95	USD
FR0013439494	I C CHF H	С	638,050.48	623.110	951.99	CHF
FR0013439502	I D EUR	D	8,041,444.29	9,055.470	888.02	EUR
FR0013439510	T C EUR	С	21,213,912.87	204,730.306	103.61	EUR
FR0013439528	T D EUR	D	1,379,436.91	15,711.640	87.79	EUR
FR0013439536	T D USD H	D	1,467,383.01	17,165.000	94.43	USD
FR0013439544	D B EUR	D	88.95	1.000	88.95	EUR
FR0013463593	В	D	555,195.08	5,630.53	98.60	EUR

Date of dividend payment	ISIN code	Class type	Share type	Unit net amount	Unit tax credit	Unit gross amount
25/07/23	FR0013439460	R D USD H	D	0.89	-	0.89
25/07/23	FR0013439536	T D USD H	D	0.89	-	0.89
16/10/23	FR0013439452	R D EUR	D	3.00	-	3.00
16/10/23	FR0013439502	I D EUR	D	30.00	-	30.00
16/10/23	FR0013439528	T D EUR	D	2.00	-	2.00
16/10/23	FR0013439544	D B EUR	D	1.20	-	1.20
16/10/23	FR0013463593	В	D	2.50	-	2.50
25/10/23	FR0013439460	R D USD H	D	0.94	-	0.94
25/10/23	FR0013439536	T D USD H	D	0.94	-	0.94

This interim report has not been certified by the UCI's statutory auditor

ANNEX

Breakdown by issuer rating as % of assets



Performance

	La	La	La	La	La	La	La	La	La	La	La	La	La
	Française	Française	Française	Française	Française	Française	Française	Française	Française	Française	Française	Française	Française
	Rendement	Rendement	Rendement	Rendement	Rendement	Rendement	Rendement	Rendement	Rendement	Rendement	Rendement	Rendement	Rendement
	Global 2028	-Global 2028 -	Global 2028	Global 2028	Global 2028	Global	Global 2023	Global	Global	Global 2028	Global 2028	Global	Global 2028
Half-yearly	R D EUR	T C EUR	- R D USD H	- D B EUR	R C EUR	2028 - I C	- T D EUR	2028 - I C	2028 - R C	- T D USD	- I D EUR	2028 - I C	- B EUR
performance	units	units	units	units	units	USD H	units	EUR units	CHF H	H units	units	CHF H	units
						units			units			units	
Fords	7.66%	7.90%	8.64%	7.64%	7.65%	8.89%	7.89%	7.90%	6.41%	8.92%	7.90%	0.06661961	0.07319715
Index	4.30%	4.30%	4.30%	4.30%	4.30%	4.30%	4.30%	4.30%	4.30%	4.30%	4.30%	0.04302001	0.04302001
	La	La	La	La	La	La	La	La	La	La	La	La	La
	Française	Française	Française	Française	Française	Française	Française	Française	Française	Française	Française	Française	Française
	Rendement	Rendement	Rendement	Rendement	Rendement	Rendement	Rendement	Rendement	Rendement	Rendement	Rendement	Rendement	Rendement
	Global 2028	Global 2028-	Global 2028	Global 2028	Global 2028	Global	Global 2028	Global	Global	Global 2028	Global 2028	Global	Global 2028
Annual	R D EUR	T C EUR	- R D USD H	- D B EUR	R C EUR	2028 - I C	- T D EUR	2028 - I C	2028 - R C	- T D USD	- I D EUR	2028 - I C	- B EUR
performance	units	units	units	units	units	USD H	units	EUR units	CHF H	H units	units	CHF H	units
						units			units			units	
Fund	11.91%	12.42%	14.23%	11.99%	11.90%	14.82%	12.41%	12.43%	7.77%	14.72%	12.43%	0.10323209	0.11196753
Index	5.62%	5.62%	5.62%	5.62%	5.62%	5.62%	5.52%	5.62%	4.18%	5.62%	5.62%	0.05617154	0.05617154

Index: Benchmark LF Rendement Global 2028

Voting rights

holds more than 2% of shares

no